

POLARIS RANGER HARDEST

SMOOTHEST PLICATION OF THE STANDARD OF THE STA

THERE IS A **RANGER® FOR YOU**

On the farm, ranch, hunt or the trail, RANGER® fits your needs and lifestyle. Whether it's just you, or your whole crew. RANGER* has seating options for up to six people with no compromise in cargo bed capacity or payload.

INDUSTRY LEADER IN UTILITY SXS

There is a reason RANGER® beats out all the SxS utility competition. Every RANGER® we engineer is validated through decades of industry-leading innovation that's driven by customer-influenced design and quality that puts us ahead of the rest.

ULTIMATE VERSATILITY

Industry-exclusive accessories like the new RANGER Pro Shield™ Cab System and easy-to-install Lock & Ride® accessories mean you can quickly change your RANGER® from a utility work horse to your companion on the hunt or trail.

BUILT TO GET MORE DONE

RANGER® offers powerful and efficient ProStar® engine options with class-leading towing and payload capability. With its best-in-class ground clearance and legendary ride characteristics, it works hard when you need it most - in any scenario.

FIND YOUR MODEL



RANGER: 570 FILLI-STZE



RANGER XP 1000 EPS NORTHSTAR HVAC FOTTION



RANGER CREW 570-6



RANGER XP" 900 FPS



HIGH LIFTER EDITION





RANGER XP 1000 FPS

FULL-SIZE

RANGER' DIESEL









RANGER DIESEL CREW

02 POLARIS ENGINEERED"

06 FULL-SIZE

08 CAB SYSTEMS

18 ROOFS

20 WINDSHIELDS & REAR PANELS

24 DOORS

28 CAR COMFORT

30 AUDIO

36 STORAGE

39 COOLERS

40 HUNT

44 BUMPERS & GUARDS

46 570 FULL-SIZE ACCESSORIES

MID-SIZE









RANGER CREW

PRO ARMOR" WHEELS & TIRES

- 48 MID-SIZE
- 52 CAB SYSTEM
- **56** ROOFS
- 57 DOORS
- **58** WINDSHIELDS & REAR PANELS
- **62** CAB COMFORT
- **63** BUMPERS & GUARDS
- 64 STORAGE
- **66** HUNT
- 68 COOLERS

COMMON ACCESSORIES



POLARIS*\PRO HD SERIES WINCHES



72 PLOWS

69 WINCHES

78 WHEELS & TIRES

84 LIGHTING

88 OIL/LUBRICANTS/GARAGE

90 GARAGE

98 APPAREL

EXCEPTIONAL CRAFTSMANSHIP

Ensuring Polaris Engineered Accessories[™] fit and work in sync with your machine is the most critical phase of testing and validation. With seamless integration, you can trust that any Polaris⁶ accessory you install will enhance your interaction beyond your expectations.





The Polaris® testing process is rigorous and unforgiving. We put vehicle and accessories through extreme conditions both in the lab and out in the field - in all environments and in locations spanning the continent. If it doesn't pass our standards, it's not ready for your Polaris® vehicle. This means only the best accessories make it to production.

TRUSTED

Developing the best, most premium accessories in the industry is our passion. Only Polaris® can combine decades of industry-leading experience, innovation and off-road expertise. You can have confidence in your Polaris Engineered Accessories[™], because we know the lifestyle and live it every day.

DESIGNED

Only Polaris Engineered Accessories™ are conceived, designed and fabricated in lockstep with the Polaris RANGER® development process. As the vehicle progresses from concept to production, so do the accessories. This ensures a perfect fit and optimal performance.

POLARIS® PARTNERS WITH THE BEST

We choose our partners carefully, selecting only the best in off-road. Every accessory is rigorously tested and validated by Polaris® standards, to ensure seamless integration and performance.





P&LARIS®

POLARIS ENGINEERED

ENGINEERED PARTS





ENGINEERED FOR MORE

Leaders never stop pushing for more. An unrelenting pursuit of innovation, performance and unyielding dependability defines *RANGER*° as the Hardest Working. Smoothest Riding.° utility vehicle in the world. Developed and tested along with the 2018 *RANGER* XP° 1000, Polaris Engineered Accessories[™] are designed for seamless integration and simple installation, so riders can leverage the full capabilities of the machine and maximize effeciencies to get more done, year-round.



INTEGRATED WINCH

Designated mounting points and pre-wired contactors ensure a perfect fit and the strongest place to attach the Polaris Engineered* winch - the most dependable winch for your RANGER*. With wiring built right into the vehicle, we made this the easiest RANGER* winch ever made to install.



INTEGRATED PLOW MOUNT

The attachment points for the best-in-class Polaris Glacier® Plow System are integrated right at the factory and feature an innovative drive-up and go installation process.



THE TIGHTEST **SEALING CAB**

With the profile channels engineered into the roll cage, body plastics molded to seal and cab accessories designed to keep the elements out, the *RANGER* Pro Shield™ Cab System offers an industry-leading, 3x better dust seal than the competition.



CARGO BOX VERSATILITY

Lock & Ride® mounting locations allow for limitless customization to let you work the way you want.



PLUG & PLAY ELECTRICAL

A revolution in electrical accessory integration, the Polaris Pulse[™] Electrical System allows for a simple plug & play approach for adding power to Polaris Engineered Accessories[™].






FUILLEILZE

WORK HARD AND GET IT DONE with

Polaris Engineered Accessories[™] for your *RANGER**. Start with the ultimate in all-season performance and comfort with the best cab components in the industry. Then add in lighting, wheels, tires, a winch, Glacier* plows and more. Find everything you need to outfit your trusted partner for the task at hand.









BUILD ALL-TERRAIN AND ALL-SEASON PROTECTION THAT NEVER QUITS

POLARIS® CAB SYSTEMS ARE DESIGNED WITH YOUR RANGER® to be the tightest fitting, tightest sealing cab in the industry. With thousands of ways to configure, there is a cab for every RANGER® to help you gain all-season protection, comfort



Look for RANGER Pro Shield™ Cab System components for ultimate protection and comfort.









ROOFS P. 18-19

WINDSHIELDS P. 20-23

REAR PANELS P. 20-23

DOORS P. 24-27











INTRODUCING

RANGER PRO SHIELD

CAB SYSTEM

Designed and engineered alongside the new RANGER XP® 1000, the RANGER Pro Shield™ Cab System exceeds expectations. Each Polaris Engineered™ cab component has two decades of innovation built into it, and has been tested beyond military standards to offer the industry's tightest seal in every environment. Its evolutionary fit and finish complement Lock & Ride® modularity to provide a superior experience every day, year-round, no matter the weather.



Only cab components with the RANGER Pro Shield™ nameplate assemble to provide the industry-leading best dust, water and noise reduction.

SUPERIOR INTEGRATION

A FRAME DESIGNED FOR A CAB

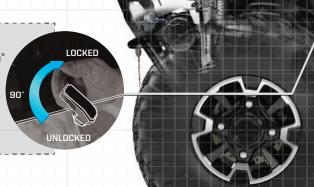
All RANGER® cab components fit perfectly to the contours of the RANGER XP® 1000 profile tube cab frame, floor and body panels, allowing for a 360° gasket seal, seamless fit and installation providing unprecedented protection from the elements.

360° GASKET SEALS

Gaskets lining the perimeter of each RANGER Pro Shield™ cab component seal out drafts, dust and moisture from the interior.

LOCK & RIDE®

With exclusive Lock & Ride® easy-on, easy-off installation technology. add or remove cab components quickly and efficiently without tools.



INDUSTRY'S TIGHTEST SEAL

BETTER DUST SEAL THAN THE COMPETITION



RANGER XP® 1000



MIL-STD 810G 510.5 DUST TEST

BETTER

// RANGER PRO SHIELD™ VS. THE COMPETITION





HONDA° PIONEER°

5x MORE

CAN-AM® DEFENDER™

3x MORE

MIL-STD 810G 506.5 RAIN TEST

// RANGER PRO SHIELD™ VS. THE COMPETITION







CAN-AM° DEFENDER[™]



WIND TUNNEL TEST

BETTER NOISE REDUCTION

// RANGER PRO SHIELD™ VS. THE COMPETITION









CAN-AM° DEFENDER[™]





We set out to develop the best-performing, tightestsealing cab on any utility Side x Side. Talk is cheap without proven results. Dust, water, noise - tested to military standards – all proved troublesome for the competition, but not for RANGER Pro Shield™.

The results speak for themselves.

YEAR ROUND COMFORT WITH THE

RANGER PROSHIELD SYSTEM









RANGER PRO SHIELD" CAB COMPONENTS on the RANGER XP® 1000 represent

the best of the best, and keep you going regardless of the weather. Different venting options, from windshields to doors to rear panels, keep you comfortable all day long, in any season, because there are no vacation days when there's work to be done.

FEATURED RANGER PRO SHIELD™ CAB COMPONENTS

A. TIP-OUT WINDSHIELD - GLASS 2882874

R LOCK & RIDE PREMTIIM RONE - POLY 288291

C. LOCK & RIDE REAR PANEL - SLIDING GLASS 2879015

D. CRANK WINDOW DOORS - POLY 2882561

E. EXTERIOR DOOR ACCENT PANELS - SUNSET RED METALLIC 2882870-520











KEEP GOING FROM DAWN 'TIL DONE, IN ANY SEASON with a Polaris RANGER® Cab.

Outfit your machine with cab components and stay comfortable and out of the elements. From RANGER® ClearView Doors to a Lock & Ride® Flip-Down Windshield

in Hard Coat Poly, get the visibility necessary to tackle any task in any season.

FEATURED RANGER® CAB COMPONENTS

A. COCK S PIDE FLIP-DOWN WINDSHIELD - HARD COAT POLY 2881919
B. HD ROOF - STEEL 2879881

C. LOCK S FIDE REAR PANEL - POLY 2879134

D. RANGER® CLEARVIEW DOORS 2882188

OVERHEAD

PROTECTION

TO SHIELD AGAINST DRIVING RAIN OR THE BLISTERING SUN,

a roof is the first must-have of the Polaris Engineered $^{\rm m}$ cab components. Choose from poly, steel or canvas, and get on your way with protective peace of mind.

LOCK & RIDE

PREMIUM ROOF - POLY ANALY

- » BLACK 2882912 \$519 99
- » CAMO 2882913 \$699 99

XP 900 '13–18, XP 570 '15–16, **XP 1000 '18**, XP 1000 '17, XP 1000 HL '18, DIESEL '15–17





LOCK & RIDE

SPORT ROOF - POLY NEW TOPSELLER

» BLACK • 2882911 • ***319** 99

XP 900 '13–18, XP 570 '15–16, **XP 1000 '18**, XP 1000 '17, XP 1000 HL '18, DIESEL '15–17





PREMIUM ROOF

» 2882914 · \$129 99

XP 900 '13–18, XP 570 '15–16, **XP 1000 '18**, XP 1000 '17 XP 1000 HI '18, DIESEI '15–17

* WORKS WITH 2882911, 2882912, 2882913



SEE AUDIO OPTIONS ON P. 30

LOCK & RIDE PREMIUM ROOF CREW - POLY

» CAMO PREMIUM • 2883243 • \$1,199 95 CREW XP 900 '15-18 CREW XP 570 '15-16

PREMIUM & SPORT ROOF FEATURES

CREW XP 900 '15–18, CREW XP 570 '15–16 CREW XP 1000 '17–18, CREW DIESEL '16–17 *ROOF LINER INCLUDED WITH CAMO

SPORT ROOF CREW - POLY TOPSELLER

» BLACK • 2883242 • ***519** **

CREW XP 900 '15-18, CREW XP 570 '15-16, CREW XP 1000 '17-18, CREW DIESEL '16-17

PREMIUM ROOF CREW LINER

» 2882175 • **\$249** 99

CREW XP 900 '14–18, CREW XP 570 '15–16, CREW XP 1000 '17–18, CREW DIESEL '16–17



POLY

ROOF

LINERS

Get a touch of premium

comfort, reduce cab noise

and hide wiring. Add a roof

liner to your sport roof for

added fit and finish.

Lightweight, durable and

impact-resistant. A poly roof

can take the abuse of a tough trail and still protect.

PLUG & PLAY

ADD POWER TO YOUR ROOF - P. 86
ONLY ON XP 1000

STEEL

For the ultimate in strength and protection.

CANVAS

Lightweight and easy to clean. Canvas roofs install simply and store easily.

HD ROOF - STEEL

» 2879881 • ***699** ⁹⁹

XP 900 '13–18, XP 570 '15–16, **XP 1000 '18**, XP 1000 '17, XP 1000 HL '18, DIESEL '14–17, CREW XP 1000 '17–18


* ROOF LINER INCLUDED

LOCK & RIDE

LIGHTWEIGHT ROOF - CANVAS

» 3-SEAT • 2879039 • ***249** 99

XP 900 '13–18, XP 570 '15–16, *XP 1000 '18*, XP 1000 '17, XP 1000 HL '18, DIESEL '14–17, CREW XP 1000 '17–18



HD ROOF CREW - STEEL

» 2880334 • **\$899** 99

CREW XP 900 '14-18, CREW XP 570 '15-16, CREW XP 1000 '17-18, CREW DIESEL '16-17

LOCK & RIDE

LIGHTWEIGHT ROOF CREW - CANVAS

» 2879898 · \$399 99

CREW XP 900 '14–18, CREW XP 570 '15–16, CREW XP 1000 '17–18, CREW DIESEL '16–17



WORK BEACON LIGHT READY

POLARIS PULSE INTEGRATION

PÜLSE



SEALED COVERAGE

Just as roof shingles overlap for seamless coverage, roofs extend over other cab components to add even more protection against the elements, delivering the best fit and the best seal.



KEEP MOISTURE MOVING

Keep precipitation moving with integrated roof water channels that direct water away from the cab even when you're stationary.



PREMIUM FINISH & QUIETER RIDE

Roof liners provide a clean look by hiding wiring, and absorb noise for a quieter ride.



REVOLUTIONARY INSTALLATION

Lock & Ride" roofs install directly into mounting points in the cab frame.

ULTIMATE CLARITY WITH GLASS

FOR THE ULTIMATE IN SCRATCH RESISTANCE AND CLARITY,

nothing beats glass. It has the most optical clarity of any windshield material, so you can keep riding regardless of the weather. Reduce the dust swirl from the windshield and roof by adding a rear panel to keep the cab clean and comfortable.

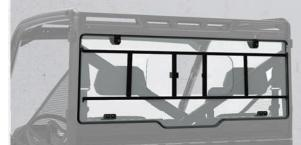


REAR PANELS



REDUCE IN-CAB DUST SWIRL BY ADDING A REAR PANEL

With a windshield and roof installed, turbulent air develops behind the cab. Add a rear panel to reduce dust intrusion from this swirl.



REAR PANEL - SLIDING GLASS

- Sliding window provides ventilation, cab comfort and
- access to cargo in rear box
- » 2879015 · \$699 99

XP 900 '13–18, XP 570 '15–16, **XP 1000 '18**, XP 1000 '17, XP 1000 HL '18, DIESEL '14–17, CREW XP 900 '14–18, CREW XP 570 '15–16, CREW XP 1000 '17–18, CREW DIESEL '16–17

XP 900 '13–18, XP 570 '15–16, **XP 1000 '18**, XP 1000 '17, XP 1000 HL '18, DIESEL '14–17, CREW XP 900 '14–18, CREW XP 570 '15–16, CREW XP 1000 '17–18, CREW DIESEL '16–17

AIRTIGHT GASKET SEAL

RANGER® windshields feature

a 360° gasket seal, preventing

moisture and dust from entering

POLARIS ENGINEERED™

ADVANTAGES

MULTI-FUNCTION FEATURES

Venting options are useful for controlling airflow into the cab. This allows you to regulate the temperature inside. A low-profile exterior framework on the windshields gives an unobstructed field of vision.



REVOLUTIONARY INSTALLATION

Every Lock & Ride® windshield utilizes a unique clamp that secures your windshield with the perfect amount of hold for rough trail conditions, yet still allows for easy, tool-less removal.

WINDSHIELDS



TIP-OUT WINDSHIELD - GLASS TOPSELLER

- Offers 3 positions-open, closed
- Tip-out design allows for partial
- · Gas shocks assist in easy opening
- 36Ω° gasket for reliable
- protection and comfort

» // 1/ 2882874 · \$1.199 99 XP 1000 '18

AVAILABLE FALL 2017



» 2882189 · \$1,199 99

the cah frame

XP 900 '13-18, XP 570 '15-16. DIESEL '14–17, CREW XP 900 '14–18, CREW XP 570 '15–16, CREW XP 1000 '17–18

· Automotive-style curved glass · Scratch-resistant safety glass

· Improved interior sound

dampening and optimized

· Bolt-on design installs directly on

• Designated mounting locations



LOCK & RIDE FULL WINDSHIELD - GLASS TOPSELLER

· Provides the highest level of scratch resistance

» 2882191 • **699** 99

XP 900 '13–18, XP 570 '15–16, **XP 1000 '18**, XP 1000 '17, XP 1000 HL '18, DIESEL '14–17, CREW XP 900 '14–18, CREW XP 570 '15–16, CREW XP 1000 '17–18





REAR PANEL - GLASS TOP SELLER

DURABLE

POLY PROTECTION

LIGHT AND FLEXIBLE, poly is impact-resistant, providing long-term value and protection. Whether you choose hard coat, a general poly windshield, or rear panel, you can hit the trail or job site with confidence, protection and durability.







TIP-OUT WINDSHIELD - POLY

- · 3-position adjustable to control cab airflow
- · New improved handle
- » 2880091 · \$899 99

XP 900 '13–18, XP 570 '15–16, XP 1000 '17, XP 1000 HL '18, DIESEL '14–17, CREW XP 900 '14–18, CREW XP 570 '15-16, CREW XP 1000 '17-18



· Two venting options: fully sealed, flip-down or remove upper half for some protection with maximum ventilation

» 2881919 · \$449 99

XP 900 '13-18, XP 570 '15-16, XP 1000 '17, XP 1000 HL '18, DIESEL '14-17, CREW XP 900 '14-18, CREW XP 570 '15-16, CREW XP 1000 '17-18, CREW DIESEL '16-17



LOCK & RIDE FLIP-DOWN WINDSHIELD -HARD COAT POLY

- · Two venting options: fully sealed, flip-down or remove upper half for some protection with maximum ventilation
- » 2883261 \$449 99

XP 1000 '18

WIPER READY WIPER READY HARD COAT ONLY

LOCK & RIDE

FULL WINDSHIELD VENTED -HARD COAT POLY

- · Frameless design for maximum visibility
- · Added vents for airflow on a hot day or defrosting on a cold day
- » 2883266 **499** 99

XP 900 '13–18, XP 570 '15–16, **XP 1000 '18**, XP 1000 '17, XP 1000 HL '18, DIESEL '15–17, CREW XP 900 '15–18, CREW XP 570 '15–16, CREW XP 1000 '17–18, CREW DIESEL '16-17



FULL WINDSHIELD - POLY

- · Frameless design for maximum visibility
- » HARD COAT 2883300 • **\$499** 99

» GENERAL PURPOSE 2883278 · \$399 99

XP 900 '13–18, XP 570 '15–16, *XP 1000 '18*, XP 1000 '17, XP 1000 HL '18, DIESEL '15-17, CREW XP 900 '15-18, CREW XP 570 '15–16, CREW XP 1000 '17–18, CREW DIESEL '16–17

HALF WINDSHIELD - POLY

- Deflects air flow from straight on, but still provides air flow in the cab
- » // = W = 2883301 · \$199 99 XP 1000 '18
- » 2879135 · \$199 95

XP 900 '13–18, XP 570 '15–16, **XP 1000 '18**, XP 1000 '17, XP 1000 HL '18, DIESEL '15-17, CREW XP 900 '15-18, CREW XP 570 '15-16, CREW XP 1000 '17-18, CREW DIESEL '16-17



REDUCE IN-CAB DUST SWIRL BY ADDING A REAR PANEL

With a windshield and roof installed, turbulent air develops behind the cab. Add a rear panel to reduce dust intrusion from this swirl.



REAR PANEL - POLY TOP SELLER

- · Strong, thick polycarbonate provides outstanding impact and scratch resistance
- Installs in contours of cab frame with 360° gasketing for outstanding protection, comfort, fit and finish
- 2879134 · \$299 99

XP 900 '13–18, XP 570 '15–16, **XP 1000 '18**, XP 1000 '17, XP 1000 HL '18, DIESEL '14–17, CREW XP 900 '14–18, CREW XP 570 '15–16, CREW XP 1000 '17–18, CREW DIESEL '16–17

PRO SHIELD



LOCK & RIDE REAR PANEL - CANVAS

- Heavy-duty cinch-tight buckles for a snug, secure fit
- Panel installs easily into integrated mounting locations
- » 2879040 · \$199 99


XP 900 '13-18, XP 570 '15-16, XP 1000 '17, XP 1000 HL '18, DIESEL '14–17, CREW XP 900 '14–18, CREW XP 570 '15–16, CREW XP 1000 '17–18, CREW DIESEL '16–17

POLARIS ENGINEERED™ ADVANTAGES



AIRTIGHT GASKET SEAL

RANGER® windshields feature a 360° gasket seal, preventing moisture and dust from entering



VENTING OPTIONS

Venting options are useful for controlling airflow into the cab. This allows you to regulate the temperature inside.



REVOLUTIONARY INSTALLATION

Every Lock & Ride® windshield utilizes a unique clamp that secures your windshield with the perfect amount of hold for rough trail conditions, yet still allows for easy, tool-less removal.

THE BEST CAB

COMPLETED

GET UNMATCHED PERFORMANCE AND THE BEST SEAL with the RANGER Pro Shield" Cab System door line. This is more than just another door. It offers premium features like high-quality latches that feel secure and stay secure, integrated storage, venting options, configuration for audio components and much more. Experience a new level of interior comfort.

PREMIUM POLY

Constructed of heavy-duty 1" tube frames and injectionmolded rigid plastic, these doors have the overall rigidity to maintain a perfect seal while traversing rough terrain. Interior/exterior handles help doors shut securely.

DOORS ALSO FEATURE:

- · Built-in storage
- Pre-designated mounts for speakers
- · Integrated panels allowing for
- · TPE liner for easy cleaning

ADD MORE TO

YOUR DOORS

vehicle's color.

POWER WINDOW DOORS - POLY NEW

- Switches mounted on the door
- » BLACK 2882562 \$2.999 99

CRANK WINDOW DOORS - POLY NEW

- · Crank windows
- » BLACK 2882561 ***2,499** **

HALF DOORS -POLY NEW

- · Built in storage compartment
- » BLACK 2882559 **\$1,499** 99

RANGER HUNTER DOORS NEW

- Premium Polaris Pursuit[®] Camo pattern offers extensive camo coverage
- » POLARIS PURSUIT® CAMO 2883229 \$2,199 99

RANGER® CLEARVIEW DOORS NEW

A PERFECT FIT FOR

THE PERFECT SEAL

sealing performance.

Polaris Engineered™ cab components fit perfectly into the contours of the cab

frame, with a 360° gasket seal, and feature

floor panels designed to deliver unmatched

» CLEAR/BLACK • 2882901 • \$1,999 99

EXTERIOR DOOR ACCENT PANEL

- Replace stock gloss black accent panel with color-matched accent panel
- · Painted plastic & clear-coated for UV
- · Install easily with a single screw
- » SUNSET RED METALLIC 2882870-520 • \$29 99
- » SUEDE METALLIC 2882870-577 · \$29 95
- » III POLARIS PURSUIT° CAMO 2882870-587 • \$49 99
- » III TITANIUM METALLIC 2882870-632 · \$29 95
- » SAGE GREEN 2882870-560 • \$29 99

XP 1000 '18 (ALL COLORS)



CANVAS

Lightweight, durable protection with adjustable zipper ventilation and seethrough bottom panel.

ZIP WINDOW DOORS - CANVAS ANAW

- 1/2" Tubular Steel Frame
- » BLACK 2882902 \$899 99
- » POLARIS PURSUIT° CAMO 2882903 \$1,199 98 XP 1000 '18

Fall availability



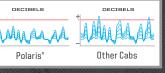
POLARIS ENGINEERED* **ADVANTAGES**



PREMIUM FEATURES

Premium finish, solid latches, audio-ready, courtesy lights, storage and more.

QUIETER AT IDLE



SOUND DAMPENING DOOR LINERS

Select doors come standard with sound-absorbing liners to help reduce in-cab noise.



VENTILATION OPTIONS

Choose from multiple window options - power, crank, hinged and zippers to find the perfect amount of ventilation.



INTEGRATED CONTROLS

Latch and window controls are integrated where they should be, on



REVOLUTIONARY INSTALL

Adding or removing your doors is as simple as dropping them in and pulling them off. Easy, convenient and takes only seconds to remove the restraint rubber strap.

SEE AUDIO OPTIONS - p. 30-33

Select doors are set up for speaker installation right from the factory.

Add style to the door by installing

an accent panel that matches your

(Available only for Power, Crank & Half doors)



Heavy-duty tube frames with hard molded shells and cab seal systems for the best all-weather protection



POWER WINDOW DOORS - POLY

- Premium interior door liner

• Includes cab seal system » BLACK • 2880503 • \$2.599 99 XP 900 '13-18, XP 570 '15-16, XP 1000 '17, XP 1000 HL '18, DIESEL '14-17



HINGED WINDOW DOORS - POLY

- · Sound-dampening, washable premium liner
- · Includes cab seal system
- » BLACK 2881253 \$2,399 99

» POLARIS® PURSUIT® CAMO · 2881460 · \$3,199 99

XP 900 '13-18, XP 570 '15-16, XP 1000 '17, XP 1000 HL '18, DIESEL '14–17, CREW XP 900 '14–18, CREW XP 570 '15–16, CREW XP 1000 '17–18, CREW DIESEL '16–17XP 570 '15–16, CREW XP 1000 '17–18, CREW DIESEL '16–17XP 570 '15–16, CREW XP 1000 '17–18, CREW DIESEL '16–17

RANGER° CLEARVIEW DOORS

Adjustable pivoting windows provide six ventilation

Made of clear poly for maximum visibility

» CLEAR/BLACK • 2882188 • \$1,999 99

XP 1000 HL '18, DIESEL '14-17

XP 900 '13-18, XP 570 '15-16, XP 1000 '17,



POLY REAR DOOR LINERS

CREW XP 900 '14-18, CREW XP 570 '15-16 CREW XP 1000 '17-18, CREW DIESEL '16-17

- · Quickly and easily add comfort, class and noise reduction to crew rear poly
- · Features a soft-touch liner and contour to match our factory front door liners
- » 2882197 · \$249 99

CREW XP 900 '14-18, CREW XP 570 '15-16, CREW XP 1000 '17-18



CANVAS

Lightweight, durable protection with adjustable zipper ventilation and see-through bottom panel



ZIP WINDOW DOORS -CANVAS TOP SELLER

- Durable UV-protected vinyl material features see-through bottom panel and adjustable zippered
- » BLACK 2878853 \$899 99

» POLARIS® PURSUIT® CAMO · 2882195 ·

XP 900 '13-18, XP 570 '15-16, XP 1000 '17, XP 1000 HL '18, DIESEL '14-17, CREW XP 900 '14-18, CREW XP 570 '15-16, CREW XP 1000 '17-18, CREW DIESEL '16-17



ZIP WINDOW REAR DOORS - CANVAS

- Durable LIV protected vinyl material features. Polaris Pursuit® Camo pattern
- » BLACK 2879899 \$899 99 » POLARIS° PURSUIT° CAMO • 2882196 • \$1.099 99
- CREW XP 900 '14-18, CREW XP 570 '15-16, CREW XP 1000 '17-18, CREW DIESEL '16-17

PREMIUM FEATURES

POLARIS ENGINEERED*

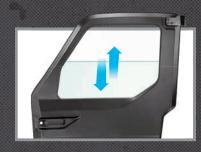
ADVANTAGES

Premium finish, solid latches, storage and more.

QUIETER AT IDLE Other Cabs Polaris*

SOUND DAMPENING **DOOR LINERS**

Select doors come standard with sound-absorbing liners to help reduce in-cab noise.



UNPRECEDENTED **VENTILATION OPTIONS**

Choose from multiple window options -including power, hinged and zipper windows. This allows you to find the perfect amount of ventilation and temperature regulation.



REVOLUTIONARY **INSTALLATION**

Adding or removing your doors is as simple as dropping them in and pulling them off. Easy, convenient, and takes only seconds to remove the restraint rubber strap.

STEEL

Keeps debris out of the cab while maintaining an open-air riding experience

HALF DOORS - STEEL

- Keep the trail debris out while maintaining great airflow into
- · Heavy-duty steel frame with slam latch fits perfectly to the
- » BLACK 2879797 \$**799** 99

XP 900 '13-18, XP 570 '15-16, XP 1000 '17, XP 1000 HL '18, DIESEL '14-17



POLARIS.COM/SHOP

27

CONVENIENCE **FEATURES**

(ELECTRIC POWER STEERING)

XP 900 '13-18, XP 570 '15-16, XP 1000 '17, XP 1000 HL '18, DIESEL '14-17, CREW XP 900 '14-18. CREW XP 570 '15-16 CREW XP 1000 '17-18 CREW DIESEL '16-17

CAB SEAL SYSTEM

· Included in all poly door kits

XP 900 '13-18, XP 570 '15-16, XP 1000 '17,

XP 900 '13-18, XP 570 '15-16, XP 1000 '17, XP 1000 HL '18, DIESEL '14–17, CREW XP 900 '14–18, CREW XP 570 '15–16, CREW

XP 1000 '17-18, CREW DIESEL '16-17

XP 570 '16, EV '11-14, CREW 570-4 '14, CREW 500-4 '13, 800 '13-14, 570 '14,

XP 900 '13-18, XP 570 '15-16, XP 1000 '17, XP 1000 HL '18, EV '15-18,

EV LI-ION '18, EV LI ION '16, ETX '15-16, DIESEL '14-17, CREW XP 900 '14-18,

CREW XP 1000 '17–18, CREW DIESEL '16–17, CREW 570–4 '15–18.

XP 900 '13-18, XP 570 '15-16, XP 1000 '17, XP 1000 HL '18, DIESEL '14-17,

CREW XP 900 '14–18, CREW XP 570 '15–16, CREW XP 1000 '17–18,

CREW DIESEL '13-17, CREW 570-4 '14, CREW 500-4 '13, 800 '13-14, 570 '14,

570 FULL SIZE '17–18, 500–4 '11, 500 '11–13, 400 '11–14

GATED SHIFTER

· Creates positive shift

REVERSE WARNING

570 FULL SIZE '17-18, 500-4 '11, 500 '11-13, 400 '11-14

XP 1000 HL '18, DIESEL '14-17

NOISE REDUCTION

EPS SYSTEM

» 2880083 · \$1,299 99

- 2 & 3 SEAT

» 2879385 · \$114 99

ארי חחחו יוא

SYSTEM

» 2881508 • **\$259** 99

HORN NOTE

2875048 • \$69 99

» 2879273 • **\$59** 99

CREW XP 570 '15-16

570 '15–18, 500 '17–18

» 2883246 · \$49 99 AN HIVE

ALERT

XP 1000 '18 » 2876228 · \$49 99

XP 1000 '18

» 2882764 • \$59 99 ANEVE

A Battery Connection Cable is required for Polaris RANGER® models that do not come stock with a winch for the installation of a Windshield Wiper & Washer Kit, Heater & Defrost Kit and more. (Full-Size, 2879388 or Full-Size Crew, 2879685, CAPABILITY ADD SUPERIOR ALL-WEATHER FUNCTIONALITY and comfort to your RANGER® with premium Polaris Engineered® Cab Accessories. Keep warm on the coldest of days with a heater kit and improve visibility with a Windshield Wiper & Washer System or Rear View Camera Mirror.



front hood holds

» 2879754 · \$499 99

CREW XP 900 '14-18

CREW XP 1000 '17-18

CREW DIESEL '16-17

▲ Requires Battery

Connection Cable

approximately 2 liters

XP 900 '13-18, XP 570 '15-16.

XP 1000 '17. XP 1000 HL '18.

WINDSHIELD WIPER & WASHER SYSTEM TOPSELLER

- 17" mounted winer and washer kit included
- Rocker switch to turn on wiper or spray wash fluid
- » #N=W# 2882754 · \$499 99 XP 1000 '18
- FALL AVAILABILIT Requires 2882904



- Refillable reservoir under
 - in any season
- Mounting hardware and wiring included





- Easily control the climate inside your cab
- Helps defrost windshields and keeps you warm or cool
- » #N=W# 2882753 · \$799 99

XP 1000 '18 **AVAILABLE FALL 2017**





- Heat and fan dash mounted controls
- Manual vents

» 2880023 • \$**799** 99

XP 900 '13-18, XP 570

15-16, XP 1000 HL '18

CREW XP 900 '14-18,

CREW XP 570, '15-16

CREW XP 1000 '17-18

CREW DIESEL '16-17

Requires Battery

Connection Cable

XP 1000 '17 DIESEL '14-17

XP 1000 HL '18. DIESEL '14-17. CREW XP 900 '14-18. 570 FULL SIZE '17-18



POLARIS[®] REMOTE GARAGE **DOOR OPENER BY HOMELINK®**

 HomeLink® technology allows you to control up to two garage doors

» 2882082 · \$149 99

XP 900 '13–18, XP 570 '15–16, *XP* 1000 '18, XP 1000 '17, CREW XP 570 '15–16, CREW XP 1000 '17, CREW DIESEL '13–17, CREW 570–'16–17, CREW 570 FULL SIZE '18, 800 '13–14, 570 FULL SIZE '17-18, CREW 570 FULL SIZE '18, 800 '13-14,

A Requires Battery Connection Cable



POLARIS RANGER XP® FULL-SIZE SEATSAVER™ - SPLIT BENCH SEAT

- » _N=W= REALTREE XTRA° CAMO 2883244-587 \$219 98
- » // CARHARTT BROWN 2883244-218 \$199 99
- » **//**11// CARHARTT® GRAVEL 2883244-458 \$199 99 XP 1000 '18
- » REALTREE XTRA° CAMO 2882352-587 \$219 99
- » CARHARTT® BROWN 2882352-218 \$199 88
- » CARHARTT° GRAVEL 2882352-458 \$199 99

XP 900 '13-17, XP 570 '15-16, XP 1000 '17, XP 1000 HL '18, DIESEL '14-17, CREW XP 900 '14-18, CREW XP 570 '15-16, CREW XP 1000

FULL-SIZE SEATSAVER"-**FULL BENCH SEAT**

- » REALTREE XTRA® CAMO 2882351-587 \$219 99
- » CARHARTT° BROWN 2882351-218 \$199 99
- » CARHARTT° GRAVEL 2882351-458 \$199 99

XP 900 '13-18 XP 570 '15-16 XP 1000 '17 DIESEL '14-17 CREW XP 900 '14–18, CREW XP 570 '15–16, CREW XP 1000

MULTI-FUNCTION CAB LIGHT NEW

- · Can be removed to use as a flashlight in and around your vehicle
- · LED dome light provide, white, red, green and blue lighting options
- Red light is great for reading maps or any activity you want to save your night vision for
- Green light is perfect for navigating in the dark without disturbing game
- · Blue light is ideal for night hunting without sacrificing
- your night vision, or night fishing, since it doesn't produce any glare when shined through the water
- · Battery-operated and recharges when the vehicle is
- » 2882871 **99** 99

XP 1000 '18

PULSE |

MULTI-COLOR FUNCTIONALITY

HEATED SEAT SYSTEM 3 PASSENGER

- Increase your comfort in the colder months with heated seats
- · Installs into stock seats
- » 2879271 \$229 99

XP 900 '13-18, XP 570 '15-16, XP 1000 '17, XP 1000 HL '18, DIESEL '14-17, CREW XP 900 '14–18, CREW XP 570 '15–16 CREW XP 1000 '17–18, CREW DIESEL '16–17



FLOOR MATS - 3

» 2882780 · \$119 99 XP 1000 '18



» 2879270 · ***69** 99

XP 900 '13-18. XP 570 '15-16. XP 1000 '18. XP 1000 '17, XP 1000 HL '18, DIESEL '14–17, CREW XP 900 '14–18, CREW XP 570 '15–16 CREW XP 1000 '17–18, CREW DIESEL '13–17, CREW 570 '16–17, CREW 570 FULL SIZE '18,

- » 2883262 **\$229** 99 // 1// XP 1000 '18

♠ Requires Battery Connection Cable



DOME LIGHT

• Fits Poly and Premium Roofs only

800 '13–14, 570 FULL SIZE '17–18, CREW 570 FULL SIZE '18, 800 '13–14, 570 FULL SIZE '17-18

WATCH.





REAR VIEW CAMERA MIRROR

- Mirror automatically switches to a 4" back-up display when shifting to reverse
- 2881483 · \$349 99

XP 900 '13-18, XP 570 '15-16, XP 1000 '17, XP 1000 HL '18, DIESEL '14-17, CREW XP 900 '14-18, CREW XP 570 '15–16, CREW XP 1000 '17–18, CREW DIESEL '13–17, CREW 570 '16–17. CREW 570 FULL SIZE '18, 800 '13–14. 570 FULL SIZE '17–18, CREW 570 FULL SIZE '18, 800 '13–14, 570 FULL SIZE '17-18

Requires Battery Connection Cable

WIDE ANGLE REAR VIEW MIRROR

- Large 2.5" x 14" adjustable convex mirrored surface gives you a full-spectrum view
- » 2881439 · \$129 99

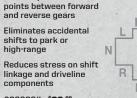
XP 900 '13-18, XP 570 '15-16, XP 1000 '18, XP 1000 '17, XP 1000 HL '18, DIESEL '14-17. CREW XP 900 '14-18. CREW XP 1000 '17-18, CREW DIESEL '16-17

LARGE REAR VIEW MIRROR TOP SELLER

» 2879969 · \$59 99

XP 900 '13-18, XP 570 '15-16, XP 1000 '18, XP 1000 '17, XP 1000 HL '18, DIESEL '14-17 CREW XP 900 '14-18 CREW XP 570 '15-16 CREW XP 1000 '17–18, CREW DIESEL '13–17, CREW 570-'16-17 CREW 570 FULL SIZE '18, 800 '13-14, 570 FULL SIZE '17-18. CREW 570 FULL SIZE '18, 800 '13-14, 570 FULL SIZE '17-18

SEAT #N=W



components » 2880834 • \$99 99

high-range

XP 900 '13-18, XP 570 '15-16, XP 1000 '17, XP 1000 HL '18, DIESEL '14-17, CREW XP 900 '14-18. CREW XP 570 '15-16, CREW XP 1000 '17-18 CREW DIESEL '16-17



HEAD UNITS + SPEAKERS

These solutions get you well on your way to hitting the trails with your favorite tunes. Each features head units, allowing you to control audio delivery. Both the Dash Stereo and Visor Stereo are all-in-one solutions that can serve as the base and expanded system with more speakers.



BLUETOOTH[®], APPLE[®] CONTROL, AM/FM DASH STEREO & 2 X 5.25" SPEAKERS BY MB QUART®

- · All-in-one solution for giving your vehicle a performance-ready sound
- · AM/FM tuner with external antenna for reliable reception
- · Powerful 45-watt x 4 channel amplifier
- Two off-road grade 5.25" speakers
- » 2882750 · \$599 99 XP 1000 '18

» 2882030 • **\$599** 99

to customize system

XP 900 '13-18, XP 570 '15-16, XP 1000 '17, XP 1000 HL '18, DIESEL '14–17, CREW XP 900 '14–18, CREW XP 570 '15–16, CREW XP 1000

USB input and Bluetooth compatible

System mounts into pre-designated

· Easily add on other components

mounting locations in the vehicle dash

for wireless streaming



BLUETOOTH', APPLE' CONTROL, AM/FM VISOR STEREO & 4 X 6.5" SPEAKERS BY MB QUART®

- One-sten audio solution for your off-road vehicle audio system
- · AM/FM/USB/Bluetooth[®] stereo with external antenna for
- · Integrated 300-watt amplifier
- Four 6.5" off-road grade coaxial speakers with .75" titanium dome
- Remote mount USB/3.5mm input plug for a dash panel
- · Includes all of the necessary mounting hardware and new plug for wiring

» 2882888 • **\$799** 99 XP 1000 '18

SPEAKERS

Your RANGER* is ready for work, but is it ready to entertain? From a simple two-speaker setup to complete system with audio pods and a subwoofer-BUILD IT YOUR WAY.



2 X 6.5" 2-WAY REAR **ROOF SPEAKERS BY** MB QUART® #N=W

- · Enhance any audio system in your RANGER"
- Two 6.5" off-road grade coaxial speakers with .75" titanium dome tweeters
- corners of the roof with simple hand
- · Connects to either the Dash Audio Kit or the Premium Audio Visor

• IPX67 rated

· Kit includes

mounting

» 2882876 · \$199 99

XP 900 '13-18, XP 570 '15-16, XP 1000 '18, XP 1000 '17 XP 1000 HI '18 DIESEL '15-17



2 X 6.5" 2-WAY DOOR **SPEAKERS BY MB** QUART® #N=W

- Uncompromising sound quality &
- Two 6.5" off-road grade coaxial sneakers with .75' titanium dome
 - hardware/harness and installs in minutes using simple hand tools
- » 2882889 · \$199 99 ארי חחחו קא



4 X 6.5" 2-WAY VISOR SPEAKERS BY MB QUART®

- · One-step audio solution for your off-road vehicle audio system
- Integrated 300-att amplifier
- Four 6.5" off-road grade coaxial speakers with .75" titanium dome tweeters
- Remote mount USB/3.5mm input plug for mounting in the dash panel
- Installs easily under the RANGER" roof using simple hand tools
- · 4 switch blanks offer convenient locations for additional switched accessories
- » 2882891 · \$599 99 XP 1000 '18

► LOUD

\$5999

\$59999

\$3499

SYSTEM KITS HEAD UNIT: DASH STEREO & SPEAKERS

\$59999

\$1,439

ROOF + DOOR + VISOR SPEAKERS



HEAD UNIT

2882750 Dash Radio \$5999

SPEAKERS

2882876 Rear Roof Speakers 2882889 Door Speakers \$19999 2882891 Visor Speakers \$59999

HARNESSES

2882904 POLARIS PULSE" ROOF 6 \$3999 2883408 Amplifier \$17999

TOTAL: \$1.819

XP 1000 '18 REOUIRES 2882911, 2882912 OR 2882913 REAR ROOF + DOOR SPEAKERS



HEAD UNIT

2882750 Dash Radio \$59999

SPEAKERS

2882876 Rear Roof Speakers 2882889 Door Speakers \$19999

HARNESSES

2883408 Amplifier \$17999

\$1,179 °

DOOR + VISOR SPEAKERS



HEAD UNIT

2882750 Dash Radio \$59999

SPEAKERS

2882889 Door Speakers 2882891 Visor Speakers

HARNESSES

2882904 POLARIS PULSE" ROOF 6 \$3999

REQUIRES 2882911, 2882912 OR 2882913

REAR ROOF SPEAKERS

HEAD UNIT

Visor Unit

2882888

TOTAL:

XP 1000 '18

TOTAL:

XP 1000 '18

REAR ROOF + VISOR SPEAKERS



HEAD UNIT

2882750 Dash Radio

\$59999

\$1,439 °

→ LOUD

SPEAKERS

2882876 Rear Roof Speakers \$1998 2882891 Visor Speakers \$59999

HARNESSES

2882904 POLARIS PULSE" ROOF 6 \$3999

TOTAL:

XP 1000 '18 2911. 2882912 OR 2882913 **VISOR SPEAKERS**



HEAD UNIT

2882750 Dash Radio

SPEAKERS

2882891 Visor Speakers \$59999

HARNESSES

2882904 POLARIS PULSE" ROOF 6 \$3999

TOTAL: \$1,239

XP 1000 '18

REOUIRES 2882911, 2882912 OR 2882913

REAR ROOF SPEAKERS



HEAD UNIT

Dash Radio 2882750 \$59999

\$59999

\$59999

Dash Radio

2885030

SPEAKERS

2882876 Rear Roof Speakers \$19999

HARNESSES

Battery Connection

2879388 \$3499

TOTAL:

None Required

XP 1000 '18

XP 1000 HL '18, DIESEL '14-17 2882912 OR 2882913

TOTAL:

\$834 97

DOOR SPEAKERS

\$59999

HEAD UNIT

2882750 Dash Radio

SPEAKERS

2882889 Door Speakers

HARNESSES

None Required

TOTAL: \$799 XP 1000 '18

REOUIRES 2882911, 2882912 OR 2882913

DASH STEREO + SPEAKERS

XP 1000 '18

HEAD UNIT

HARNESS

None Required

2882750 Dash Radio

TOTAL: \$599

XP 900 '13-18, XP 570 '15-16, XP 1000 '17, XP 1000 HL '18, DIESEL '14-17

HEAD UNIT

2882030 Dash Radio

HARNESS

2879388 Battery Connection \$4999

TOTAL: \$634 °

CREW XP 900 '14-18, CREW XP 570 '15-16, CREW XP 1000 '17, CREW DIESEL '16-17

HEAD UNIT

2882030 Dash Radio \$59999

HARNESS

2879685 Battery Connection

TOTAL: \$634 °

HEAD UNIT: VISOR STEREO

REQUIRES 2882911, 2882912 OR 2882913

TOTAL:

LOUDEST

REAR ROOF + DOOR SPEAKERS



HEAD UNIT

2882888 Visor Unit

SPEAKERS

2882876 Rear Roof Speakers \$19999 2882889 \$19999 Door Speakers

HARNESSES

2882904 POLARIS PULSE" ROOF 6 \$3999

TOTAL:

\$1,239 *****

XP 1000 '18

DOOR SPEAKERS



HEAD UNIT

2882888 Visor Unit

SPEAKERS

2882889 Door Speakers HARNESSES

TOTAL:

XP 1000 '18

2882904 POLARTS PULSE" RODE 6 \$3999

SPEAKERS

\$19999

\$1,039 °

2882876 Rear Roof Speakers \$1999

HARNESSES

2882904 POLARIS PULSE" ROOF 6 \$3999

VISOR STEREO



HEAD UNIT

2882888 Visor Unit

2882904 POLARTS PHILSE" RODE 6 \$399

HARNESSES


\$1,039

\$79999

TOTAL:

REQUIRES 2882911, 2882912 OR 2882913













NO MATTER WHAT THE DAY CALLS FOR, HAUL IT ALL with Polaris Engineered storage accessories. Featuring Lock & Ride technology, accessories can be easily added or removed, reconfiguring the cargo bed within moments to tackle the task at hand.

FEATURED RANGER XP® 1000 ACCESSORIES

A. RANGER® CLEARVIEW DOORS 2882901

B. LOCK & RIDE SPORT ROOF - POLY 2882911

C. LOOK & RIDE FULL VENTED WINDSHIELD-HARD COAT POLY 2883266 D. LOCK & RIDE REAR PANEL - POLY 2879134

E. PRO HD 4,500 LB. WINCH 2882715

F. PRO ARMOR" WHEEL & TIRE SET: PRESERVE" 27"
WITH BUCKLE ACCENT 2883203

G. LOCK & RIDE TOOL RACK 2881533

H. LOCK & RIDE CARGOMAX SYSTEM 2882177

I. LOCK & RIDE CARGO BOX 2883279

PONE THE RIGHT WAY

ONLY POLARIS ENGINEERED ACCESSORIES" can deliver the versatility to haul more, tow more and do more all day long.



LOCK & RIDE

TIP-DOWN HEADACHE RACK

- Rack tips down for additional storage solutions with space below and multiple tie-down points
- Lightweight and heavy-duty rack protects the cab of your RANGER* and lets you haul even more
- Works with Lock & Ride" Bed Rails
- » 2881531 · \$349 99

XP 900 '13–18, XP 570 '15–16, **XP 1000 '18**, XP 1000 '17, XP 1000 HL '18, DIESEL '14–17, CREW XP 900 '14–18, CREW XP 570 '15–16, CREW XP 1000 '17–18, CREW DIESEL '16–17, 570 FULL SIZE '17–18

LOCK & RIDE

CARGOMAX SYSTEM

- Comes standard with a support bar that ties the two sides together for a sturdy cargo hold.
- Designed to attach to the Lock & Ride Tip-Down Headache Rack for additional support and three-sided containment
- Adjustable utility hooks provide more options for hanging tools, cords or gear
- Two sides and a support bar included

» 2882177 • **\$499** 99

XP 900 '13–18, XP 570 '15–16, XP 1000 '18, XP 1000 '17, XP 1000 HL '18, DIESEL '14–17, CREW XP 900 '14–18, CREW XP 570 '15–16, CREW XP 900 '16–17, CREW DIESEL '13–17, CREW 570 '16–17, CREW 570 FULL SIZE '18, 800 '13–14, 570 FULL SIZE '17–18, CREW 570 FULL SIZE '18, 800 '13–14, 570 FULL SIZE '17–18, CREW 570 FULL SIZE '18, 800 '13–14, 570 FULL SIZE '17–18



LOCK & RIDE

EXCLUSIVELY AVAILABLE ON POLARIS' VEHICLES, LOCK & RIDE' ACCESSORIES LET YOU QUICKLY CHANGE FROM ONE TASK TO ANOTHER WITH HUNDREDS OF OPTIONS.







WITH THE FLIP OF A LEVER, LOCK & RIDE° PLUNGERS USE OUTWARD PRESSURE TO EXPAND FOR A SECURE FIT.







OCK & RIDE

BED EXTENDER/DIVIDER

- Extend or divide the cargo box
- Installs in any location in the box
- » 2882752 \$**199** 99 XP 1000 '18 • NIEW

XP 900 '13-18, XP 570 '15-16, XP 1000 '17, XP 1000 HL '18, DIESE '14-17, CREW XP 900 '14-18, CREW XP 570 '15-16, CREW XP 1000 '17-18, CREW DIESEL '13-17, CREW 570-6 '17, CREW 570 FULL SIZE '18, 800 '13-14

Multiple tie-down points

available to secure

» 2879117 • \$**199** 99

cargo

FRONT HOOD STORAGE RACK

- Front curve helps keep cargo in place when traveling
- Provides additional protection
- Fully integrated pivots to gain under-hood access
- » 2882690 **349** 99

XP 1000 '18 #N=W

» 2881459 • **\$349** 99

XP 900 '13-18, XP 570 '15-16, XP 1000 '17, XP 1000 HL '18, DIESEL '14-17, CREW XP 900 '14-18, CREW XP 570 '15-16, CREW XP 1000 '17-18, CREW DIESEL '16-17



CARGO BED MAT


- Non-slip surface to better secure loads 8 keep cargo bed clean
- » 2882751 **99** 99
- XP 1000 '18
- » 2881484 ***99** ⁹⁹

XP 900 '13–18, XP 570 '15–16, XP 1000 '17, XP 1000 HL '18, DIESEL '14–17, CREW XP 900 '14–18, CREW XP 570 '15–16, CREW XP 1000 '17–18, CREW DIESEL '16–17, 570 FULL SIZE '7–18

LOCK & RIDE BED RAILS

- Heavy-duty steel construction with a rugged powder-
- Features several additional tie-down points for load securing options
- » 2881532 **\$129** 99

XP 900 '13–18, XP 570 '15–16, *XP 1000 '18*, XP 1000 '17, XP 1000 HL '18, DIESEL '14–17, CREW XP 900 '14–18, CREW XP 570 '15–16, CREW XP 1000 '17–18, CREW DIESEL '16–17, CREW 570–6 '17, CREW 570 FULL SIZE '18, 570 FULL SIZE '17–18



- » RED 2859047-01 ***19** » BLACK • 2859047-02 • ***19** •

CARGO BED ENCLOSURE SYSTEM

- Haul more with your RANGER and keep your items or gear protected from the elements
- Builds with Lock & Ride® anchors so it can store flat when not in use
- · Top can be used as a tonneau cover
- » 2881312 \$899 99

XP 900 '13–18, XP 570 '15–16, *XP 1000 '18*, XP 1000 '17, XP 1000 HL '18, DIESEL '14–17, CREW XP 900 '14–18, CREW XP 570 '15–16, CREW XP 1000 '17–18, CREW DIESEL '16–17, 570 FULL SIZE '17–18

HOLDS ICE



LOCK & RIDE CARGO BOX

- Enough room to store all the tools you need to get the job done
- · Internal organizational dividers keep gear from rolling around
- · Easily detaches from vehicle

» // N=W 2883279 · \$329 99

XP 1000 '18, XP 900 '13-18, XP 570 '15-16, XP 1000 HL '18, **XP 1000 18**, XP 1000 '17, , DIESEL '15-18, CREW XP 900 '15-18, CREW XP 570 '15-16. CREW XP 1000 '17-18, CREW DIESEL '16-18



LOCK & RIDE SPARE TIRE MOUNT

· Be ready for an unexpected flat with a spare that's conveniently along for the ride

» 2881529 · \$199 99

XP 900 '13-18, XP 570 '15-16, XP 1000 HL '18, XP 1000 '17, CREW XP 900 '14-18, CREW XP 570 '15-16, CREW XP 1000 '17-18, CREW 570-6 '17, CREW 570 FULL SIZE '18, 570 FULL SIZE '17-18



LOCK & RIDE TOOL RACK

- · Carry up to five tools with additional tie-down points
- Attach on the inside or outside of the cargo bed
- » 2881533 · \$199 99

XP 900 '13–18, XP 570 '15–16, **XP 1000 '18**, XP 1000 '17, XP 1000 HL '18, DIESEL '14–17, CREW XP 900 '14–18, CREW XP 570 '15–16, CREW XP 1000 '17–18, CREW DIESEL '13–17, CREW 570 '16–17, CREW 570 FULL SIZE '18, 800 '13–14, 570 FULL SIZE '17–18, CREW 570 FULL SIZE '18, 800 '13-14, 570 FULL SIZE '17-18



RANGER® GEAR VAULT

- Rugged roto-molded construction
- Designed for a perfect fit in the cargo hed for the Full-Size RANGER*, can also be used in other trucks
- Two easy-to-pull handles with locking middle handle
- · Sliding drawer features two adjustable dividers that can be arranged or completely removed to meet your hauling needs
- Integrated top depressions allow for an exact fit for the Lock & Ride" Dog Kennel, Polaris Northstar" Coolers (30 & 60 qt.), 5-gallon buckets and more

XP 900 '13–18, XP 570 '15–16, **XP 1000 '18**, XP 1000 '17, XP 1000 HL '18, DIESEL '14–17, CREW XP 900 '14–18, CREW XP 570 '15–16, CREW XP 1000 '17–18, CREW DIESEL '16–17, CREW 570–6 '17, CREW 570 FULL SIZE '18, 570 FULL SIZE '17-18



CHAINSAW MOUNT

XL SOFT SIDE

» 2881428 • \$39 99

- · Can be secured to the outside of the bed wall so your chainsaw is within reach at all times
- » 2879354 \$129 99

XP 900 '13-18, XP 570 '15-16, **XP 1000 '18**, XP 1000 '17, XP 1000 HL '18, DIESEL '14-17, CREW XP 900 '14-18, CREW XP 570 '15-16 CREW XP 1000 '17-18, CREW DIESEL '13-17, CREW 570 '16-17, CREW 570 FULL SIZE '18, 800 '13-14. 570 FULL SIZE '17-18. CREW 570 FULL SIZE '18, 800 '13-14, 570 FULL SIZE '17-18

FIRE EXTINGUISHER **HOLDER**

XL TOOL BAG

» 2881129 · \$39 99

· Only holds a 3.25" diameter extinguisher

XL TRAIL BAG

» 2881130 · \$39 99

 Ouick release strap allows for easy use

» 2882158 • \$**79** 99

XP 900 '13-18, XP 570 '15-16, XP 1000 HL '18, DIESEL '14–17, CREW XP 900 '14-18 CREW XP 570 '15-16 CREW XP 1000 '17–18, CREW DIESEL '13–17, CREW 570 '16–17, CREW 570 FULL SIZE '18, 800 '13–14, 570 FULL SIZE '17–18, CREW 570 FULL SIZE '18, 800 '13-14, 570 FULL SIZE '17-18

RIDE & REPAIR **ESSENTIALS KIT**

» 2881207 • \$**99** 99 ALL RANGER® MODELS

RANGE BAG

» 2881131 • ***79** 99

Divider doubles as a cutting board

DIVIDERS

» 2882184 • 60 QUART SHOWN • \$39 99

COMES WITH

» 2882186 • 30 QUART \$**19** 99

COMES WITH ONE DIVIDER



Polaris Northstar® coolers survive just

about anything - from extreme heat to

a full-on bear attack. Ice will stay cold for hours on end, and anything inside

will stay locked up tight.

30 QT

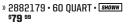
SEAT CUSHION

2000

Thick 2"

cooling

60 OT



» 2882507 • 30 QUART • \$59 99

COOLER WHEELS

Airtight

gasket along

cold air in

the lid keep

» 2882180 • 60 QUART • ***89** **



BOTTLE OPENER

ALL COOLERS



105 OT

POLARIS NORTHSTAR® COOLER ACCESSORIES

» 2882438 · 30 QUART · \$24 94

» 2882185 • 60 QUART • **shown** • **\$29** 99

WIRE BASKET

Large,

rapid draining

Carry a fully

and ease

* P#LARIS

NORTHSTAR[®]

COOLER

105 QT. NEW FALL AVAILABILITY » GRAPHITE • 2883426 • \$379 99

» DESERT • 2883392 • \$379 99

» DESERT • 2881259 • \$299 99

» DESERT • 2881315 • \$229 99

20 QT. SOFTSIDE NEW » GRAPHITE • 2883390 • \$149 99

TUMBLERS NEW NOT SHOWN

30, 60, 105 QUART FEATURES

Integrated tiedown cleats easily

secure to any off[.]

road vehicle, hoat.

or truck

» 30 OZ. • 2883394 • \$24 99

» 20 OZ. • 2883393 • ***19** 99

» NEW GRAPHITE 2883425 • \$299 99

» **NEW** GRAPHITE 2883424 • \$229 99

POLARIS NORTHSTAR®

COOLER

60 QT.

30 QT.



Firm











ALL COOLERS, POLARIS BOXES

STRAPS

2859047-01 · RED

TIE-DOWN

\$**19** 99

ALL COOLERS » 2859047-02 • BLACK \$19 99

39

ALL COOLERS



LOCK & RIDE DOG KENNEL

- · Drain holes in the bottom
- Rubber feet seamlessly fit in the indentations of the RANGER* Gear Vault for a secure fit
- · Use the Lock & Ride" QuickStrap to secure to the cargo bed
- · Lightweight with a molded handle in the top for easy carrying





· Ouick-release barrel

scope-equipped rifles

Accommodates

straps

IN-CAB GUN MOUNT

- Gives you instant gun access in the field
- · Mounts securely to the · Easily removable floor and adjusts up to
- 45° forward · Robust, molded gun butt holder at base
- » 2883263 · \$149 98
- XP 1000 '18

» 2881537 · \$149 99

XP 900 '13-18, XP 570 '15-16, XP 1000 '17, XP 1000 HL '18, EV '15-18, EV LI-ION '18, EV LI ION '16, ETX '15-16, DIESEL '14-17, CREW XP 900 '14-18, CREW XP 570 '15-16, CREW XP 1000 '17, CREW 570-4 '15-18, 570 '15-18,



LOCK & RIDE GUN RACK 6

- Adjustable to store guns at an angle or vertical (shown at angle)
- · Holds 6 rifles or shotguns securely with soft rubber v-grips
- · Stock is secured in place with a soft molded rubber inlay along the bottom of the rack
- Rack can be adjusted into 3 positions based on firearm height
- » 2882159 · \$379 98

XP 900 '13-18, XP 570 '15-16, XP 1000 '18, XP 1000 '17, XP 1000 HL '18, DIESEL '14-17, CREW XP 900 '14-18, CREW XP 570 '15-16, CREW XP 1000 '17-18, CREW DIESEL '16-17, CREW 570-6 '17, CREW 570 FULL SIZE '18, 570 FULL SIZE '17-18



POLARIS' PURSUIT' CAMO **SXS FIELD COVER**

- · Full-coverage camo print cover hides your side-byside while in the field
- · Lightweight material protects your RANGER* from inclement weather
- » 2882160 · \$119 99

XP 900 '13–18, XP 570 '15–16, **XP 1000 '18**, XP 1000 '17, XP 1000 HL '18, GENERAL '16–18, EV '11–18, EV LI-ION' 18, EV LI ION '16, ETX '15–16, DIESEL '14–17, CREW XP 1000 '17, CREW 500–4 '13, 800 '13–14, 570 '14–18, 570 FULL SIZE '17-18, 500 '11-18, 400 '11-14



Polaris® is proud to partner with Kolpin Outdoors®, an industry leader in off-road accessories and the premier name in gun boots and mounts. Our exclusive line of Kolpin® accessories are designed to fit and tested to work perfectly with your Polaris RANGER®.



POLARIS° GUN BOOT BY KOLPIN

- · Works with shotgun or rifle
- · Padded interior, dustproof, water-resistant
- » BLACK 2872677 \$59 99
- » MOSSY OAK® BREAK-UP 2872677-419 · *89 *9

FITS POLARIS® LOCK & RIDE® GUN BOOT MOUNT

LOCK & RIDE DUAL **GUN BOOT® MOUNT**

- · Mounted low along the top of the cargo box against the cab
- · Securely holds 2 gun boots (sold separately)
- » 2877036 \$**299** 99

XP 900 '13-18, XP 570 '15-16, **XP 1000 '18**, XP 1000 '17, XP 1000 HL '18, DIESEL '14–17, CREW XP 900 '14-18 CREW XP 570 '15-16 CREW XP 1000 '17–18, CREW DIESEL '16–17, CREW 570-6 '17, CREW 570 FULL SIZE '18, 570 FULL SIZE '17-18



RATCHETING RHINO **GRIP® XL BY KOLPIN®**

- » 2881575 · \$64 99
- ALL RANGER® MODELS



LOCK & RIDE RHINO GRIP® XL BY KOLPIN®

- » 2881574 \$44 99
- ALL RANGER® MODELS



- » 2881621 **\$4** 99
- ALL RANGER® MODELS



• Mounted low along the top of the cargo box

LOCK & RIDE DUAL

GUN BOOT° **MOUNT II**

- Securely holds 2 gun boots (sold separately)
- » 2876148-458 \$270 99
- XP 900 '13-18 XP 570 '15-16 **XP 1000 '18**, XP 1000 '17, XP 1000 HL '18, DIESEL '14-17, CREW XP 900 14–18, CREW XP 570 '15–16, CREW XP 1000 '17-18, CREW DIESEL '16-17, SIZE '18, 570 FULL SIZE '17-18



LOCK & RIDE SINGLE **GUN BOOT® MOUNT**

- · Mounted high to accommodate dog kennels and other cargo (not included)
- Securely holds 1 boot (sold separately)
- » 2881049 · \$139 99
- XP 900 '13-18, XP 570 '15-16, XP 1000 '18. XP 1000 '17. XP 1000 HL '18, DIESEL '14-17, CREW XP 900 '14-18, CREW XP 570 '15-16, CREW XP 1000 '17–18, CREW DIESEL '16–17, CREW 570-6 '17, CREW 570 FULL SIZE '18, 570 FULL SIZE '17–18



.... 000

000

0 0 0

STAY ON GUARD

THE BEST WAY TO PROTECT

your RANGER® is with durable, rugged Polaris® bumpers and guards. Engineered for heavy-duty use, these items are your best line of defense against unexpected encounters, and will keep you going strong even when on the toughest job.









ROCK GUARD WITH STEP #N=W

- · Reliable, hard-working protection for edges of vehicle
- · Integrated step with boot scraper
- Mounts directly to the frame, instead of underneath, for maximum ground clearance
- Black e-coat and durable black powdercoated finish
- » 2882530 · \$199 99

XP 1000 '18

XP ROCK GUARD WITH STEP

- Durable, stamped plate steel construction
- · Provides additional protection to side of vehicle
- · Integrated boot scraper helps keep interior clean
- » 3-SEAT 2878843 \$199 99
- XP 900 '13-18, XP 570 '15-16, XP 1000 '17, XP 1000 HL '18, DIESEL '14-17
- » 6-SEAT •2879622 \$349 99

CREW XP 900 '14-18, CREW XP 570 '15-16, CREW XP 1000 '17-18, CREW DIESEL '16-17

STANDARD BRUSHGUARDS

PERFECT FOR: INCREASED PROTECTION AROUND LIGHTING AND FENDERS









» FRONT • 2882531 • \$249 99

» REAR • 2882529 • \$199 99








» FRONT • 2878839 • \$249 99 » REAR • 2878840 • \$199 99

EXTREME BRUSHGUARDS

PERFECT FOR: MAXIMUM PROTECTION, INTEGRATED MOUNTING POINTS







» FRONT • 2879201 • \$399 99

» REAR • 2878842 • \$399 99

HMW SKID PLATE

- Strong, ¾" thick lightweight HMW (high molecular weight) polyethylene construction withstands off-road impacts protecting vehicle componer
- Molded specifically for the *RANGER* XP^{*} underbody for sure fit S low-profile presence
- Bolts quickly & easily into designated, integrated installation
- » 2879686 \$**199** 99
- XP 900 '13–18, XP 570 '15–16, XP 1000 '17, XP 1000 HL '18, DIESEL

HMW A-ARM GUARDS

- lightweight HMW (high molecular weight) polyethylene construction helps protect against off-road
- ded specifically for the RANGER
- XP 1000 '18
- » FRONT 2880553 **\$199** **
- » REAR 2880554 **\$199** **
- XP 900 '13-18, XP 570 '15-16, XP 1000 '17, XP 1000 HL '18, CREW XP 570 '15-16

XP 900 '13-18, XP 570 '15-16, XP 1000 '17, XP 1000 HL '18, DIESEL '14-17, CREW XP 900 '14-18, CREW XP 570 '15-16, CREW XP 1000 '17-18, XP 900 '13–18, XP 570 '15–16, XP 1000 '17, DIESEL '14–17, CREW XP 900 '14–18, CREW XP 570 '15–16, CREW XP 1000 '17–18, CREW DIESEL '16–17 DIESEL '14-17, CREW XP 900 '14-18. CREW XP 1000 '17-18 CREW DIESEL '16-17 CREW DIESEL '16-17 NEW 2882787 • \$199 ** XP 1000 '18



A. T-POST POST HAULER

- · Organize and secure up to 12 T-post type fence
- · Receiver hitch-mounted base and under-box bracket supports and secures to your RANGER®

» 2882192 • **\$299** 99

XP 900 '13–18, XP 570 '15–16, XP 1000 '17, XP 1000 HL '18, DIESEL '14–17, CREW XP 900 '14–18, CREW XP 570 '15-16, CREW XP 1000 '17-18

B. LOCK & RIDE WIRE SPOOLER

- · Designed for a variety of wire spool sizes, does not work with harhed wire due to size of spools
- Manual crank operated or accepts cordless drill for even easier operation
- · Includes post for mounting a hydraulic or manual fence post driver

» 2882157 • ***299** 99

XP 900 '13-18, XP 570 '15-16, XP 1000 '17, XP 1000 HL '18, DIESEL '14-17, CREW XP 900 '14-18, CREW XP 570 '15–16, CREW XP 1000 '17–18, CREW 570-6 '17, CREW 570 FULL SIZE '18,

» 2882895 • \$**599** 99

XP 1000 '18

■N≒W 2883280 • \$299 99 אני חחחו קא

CARGO BOX LIFT

2882291 • \$**599** 99

XP 900 '13-18 XP 570 '15-16, XP 1000 HL '18, DIESEL '15-17, CREW XP 570 '15-16 CREW XP 1000 '17-18 CREW DIESEL '16-17

your work demands.

SPORT ROOF TOPSELLER

THE RANGER® 570 FULL-SIZE builds on its legendary reputation for getting the job done. With the industry's most complete

lineup of Polaris Engineered Accessories[™], it's ready for anything

· Lightweight, rugged polyethylene construction

» 2877946 • \$299 99

570 FULL SIZE '17-18

- · Offers protection from sun and rain
- » CREW 2878755 \$499 99 CREW 570 FULL SIZE '16-'18

BIMINI SOFT TOP

- · Tight-fitting canvas soft top with easy on/off
- · Lightweight 600 denier, solution-dyed polyester construction
- » 2876963-067 \$99 99 570 FULL SIZE '17-18

CANVAS ROOF/REAR PANEL

- · Constructed from premium, mold-resistant polyester with UV
- · Durable, heat-sealed vinyl window for crack resistance
- » 2876961-067 · \$349 99

570 FULL SIZE '17-18

» 2877833-067 • **\$549** 99 570 FULL SIZE '17-18 CREW 570 FULL SIZE '16-18

BUILD YOUR HITCH SYSTEM

A. 3-POINT HITCH

- · 3-Point Hitch System accommodates
- · Rocker-actuated lift system applies 300 lbs. of downward force, improving attachment performance

» 2881567 · \$799 99

XP 900 '13-18, XP 570 '15-16, **XP 1000 '18**, XP 1000 '17, XP 1000 HL '18, DIESEL '15-17, CREW XP 900 '15-18, CREW XP 570 '15-16, CREW XP 1000 '17-18, CREW DIESEL '16-17

B. 3-POINT HITCH SYSTEM FRAME SUPPORT BAR

- Add frame support and stability
- · Transfers torque load from the hitch to your frame
- Easy attachment · Required for the 3-Point Hitch System to

» 2881655 · \$39 99

XP 900 '13-18, XP 570 '15-16, XP 1000 '17, XP 1000 HL '18, DIESEL '14-17 CREW XP 900 '14–18, CREW XP 570 '15–16, CREW XP 1000 '17–18

» 2883461

C. ACCESSORY TOOL BAR

- · Change between several implements in just minutes
- · Mounts to the 3-Point Hitch

46 POLARIS.COM/SHOP

» 2881568 · \$139 99

XP 900 '13–18, XP 570 '15–16, **XP 1000 '18**, XP 1000 '17, XP 1000 HL '18, DIESEL '15–17, CREW XP 900 '15-18, CREW XP 570 '15-16, CREW XP 1000 '17-18, CREW DIESEL '16-17



ADD ACCESSORIES

D. 48" REAR BLADE

- Durable 48" x 13" steel blade with replaceable wear bar
- Five-position angle adjustment
- · Easy single-pin mounting and detachment
- » 2881571 · \$299 99

E. 60" LANDSCAPE RAKE

- Five-position adjustment for desired results
- · Wide 60" swath for maximum efficiency

Heavy-duty, hardened

- » 2881570 · \$349 99

F. 54" DISC PLOW

- · Live axle features two gangs of four cutting discs each
- · Five adjustment angles to accommodate different soil types and conditions
- · Rugged steel construction and wide 54" design
- » 2881569 · \$399 99

POLY WINDSHIELD

- · Optical-grade, .236"-thick polycarbonate for outstanding protection and visibility
- » GENERAL PURPOSE 2876958 \$399 99 570 FULL SIZE '17-18, CREW 570 FULL SIZE '16-18
- » HARD COAT 2879489 \$499 99 570 FULL SIZE '17-18, CREW 570 FULL SIZE '16-18

HALF WINDSHIELD

- · Durable, optical-grade .177"-thick polycarbonate for impact-resistance
- · Half-height design delivers improved airflow for hot/
- · Retains sporty, rugged look
- » 2878756 · \$199 99

570 FULL SIZE '17-18, CREW 570 FULL SIZE '16-18

- dusty conditions

POLY REAR PANEL

- · Constructed from thick. impact resistant
- · Scratch-resistant for years of clear vision
- Contoured design eliminates perimeter framework for full rearward visibility

a quieter ride

· Delivers protection

from the elements and

» 2878165 • \$249 99

570 FULL SIZE '17-18 CREW 570 FULL SIZE '16-18



RANGER[®] **CANVAS DOORS**

- Constructed from premium, mold-resistant nolvester with UV stabilizers
- Durable heat-sealed vinyl window for crack
- Zip-down windows for
- » 2876962-067 **\$449** 99 570 FULL SIZE '16-18



BRUSHGUARDS

- · Provides frontal impact resistance and headlight protection
- Durable, scratchresistant black powdercoated finish
- · Does not interfere with rear cargo drop gate

· Can be used with

accessory winch or plow

- » FRONT 2881662
- » REAR 2881661

570 FULL SIZE '17-18, CREW 570 FULL SIZE '16-18


XP 900 '13–18, XP 570 '15–16, XP 1000 '18, XP 1000 '17, XP 1000 HL '18, DIESEL '15–17, CREW XP 900 '15–18, CREW XP 570 '15–16, CREW XP 1000 '17-18, CREW DIESEL '16-17





MIII-SIZE

POWER, COMFORT AND LEGENDARY RANGER®
CAPABILITY combine to haul more, tow more
and do more when you need it the most. Whether
it is on your property, on the hunt, on the trail or
at the work site, a mid-size RANGER® equipped with
Polaris Engineered Accessories™ takes on all tasks.











NO MATTER WHAT THE DAY CALLS FOR, WORK IN COMFORT with Polaris Engineered™ cab components. Add a roof, windshield, rear panel and doors for a complete cab system. With Lock & Ride® capability, cab components can be easily added or removed to reconfigure your *RANGER*® for specific conditions or the season.

FEATURED RANGER CREW 570-4 CAB COMPONENTS

A. LOCK & RIDE FULL WINDSHIELD - GLASS 2881783

B. LOCK S FIDE SPORT ROOF CREW - POLY - BLACK 2883238

C. LOCK & BIDE REAR PANEL - GLASS 2879965

D. LOCK & RIDE ZIP WINDOW DOORS - CANVAS - BLACK 2879963

E. LOCK & PIDE ZIP WINDOW REAR DOORS - CANVAS - BLACK 2879964



TAKE CONTROL OF ANY CONTROL OF

Add four-season versatility and unmatched comfort to your *RANGER®* with a Polaris® Cab System. Built around the profile tube frame and designed exclusively with, and for, your machine, Polaris Engineered® cab components install faster, seal better and keep you more protected than any other cab in the industry.









STARTS AT THE FRAME

Polaris Engineered Accessories[™] are developed in lockstep with your *RANGER*[®], delivering unparalleled integration and functionality. The mounting locations are built right into the cab frame, ensuring all cab components fit perfectly, seal tightly and install easily.



Using the RANGER chassis channel design, every cab system features a 360 $^\circ$ gasket seal to keep the elements out.



EASY OFF

Once mounted, each Lock & Ride® component of your Polaris® Cab System conveniently installs or removes in seconds with no digging in the toolbox.

BUILD ALL-TERRAIN AND ALL-SEASON PROTECTION THAT NEVER QUITS

GAIN ALL-SEASON PROTECTION, COMFORT AND CONFIDENCE for the field, the hunt or beyond with a Polaris® Cab System designed for your RANGER®. With hundreds of ways to configure by mixing and matching roofs, windshields, rear panels and doors, the perfect solution for your needs awaits.









ROOFS P. 56

WINDSHIELDS P. 58 & 60

REAR PANELS P. 59 8 61

DOORS P. 57












MID-SIZE ROOFS & DOORS

POLARIS ENGINEERED™ ADVANTAGES



SEALED COVERAGE

Just as roof shingles overlap for seamless coverage, roofs extend over other cab components to add even more protection against the elements, delivering the best fit and seal.



KEEP MOISTURE MOVING

Keep precipitation moving with integrated roof water channels that direct water away from the cab, even when you're stationary.



REVOLUTIONARY INSTALLATION

Lock & Ride® roofs install directly into mounting points in the cab frame, and are easily installed or removed without tools.

OVERHEAD

PROTECTION

TO SHIELD AGAINST DRIVING RAIN OR THE BLISTERING SUN, a roof is the first must-have of the Polaris Engineered Accessories™ line-up. Choose from poly or steel and know that you are protected from the elements with a seamless integrated roof.

Lightweight, durable and impact-resistant. A poly roof can take the abuse of a tight trail and still protect.



LOCK & RIDE SPORT ROOF - POLY TOPSELLER

- · Provides shade, superior overhead protection
- · Tough injection-molded design resists distortion
- · Polaris Pursuit" Camo offers effective visual camouflage
- » 2-SEAT BLACK · 2883236 · 6319 88
 - » 2-SEAT POLARIS PURSUIT" CAMO · 2883237 · *599 89 EV LI-ION '18, EV LI ION '16, EV '15-18, ETX '15-16, 570 '15-18, 500 '17-18
 - » CREW BLACK 2883238 519 88

STEEL For the ultimate in strength and protection.

LOCK & RIDE HD ROOF - STEEL

- · Stout 12-gauge steel construction
- · Powdercoated finish for scratch and corrosion resistance
- · Interior fabric liner provides sound reduction
- » 2-SEAT · 2879954 · \$599 99

EV '15–18, EV LI-ION '18, EV LI ION '16, ETX '15–16, 570 '15–18, 500 '17–18



COMPLETE YOUR YOUR COMPLETE YO

Heavy-duty tube frames with hard molded shells and cab seal systems for the best all-weather protection



CANVAS

Lightweight, durable protection with adjustable zipper ventilation and see-through bottom panel.



ZIP WINDOW DOORS - CANVAS - BLACK

- Durable UV-protected vinyl material
- 7innered window for customizable ventilation
- · Roll down and secure the window for full
- » 2879963 · \$899 99

EV '15-18, EV LI-ION '18, EV LI ION '16, ETX '15-16, CREW 570-4 '15-18, 570 '15-18, 500 '17-18



ZIP WINDOW REAR DOORS - CANVAS - BLACK

- Durable UV-protected vinvl material
- · Zippered window for customizable ventilation
- · Roll down and secure the window for full ventilation
- » 2879964 \$**899** 99

CREW 570-4 '15-18

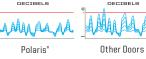
POLARIS ENGINEERED™ ADVANTAGES



PREMIUM FEATURES

Automotive-like finish, solid latches, storage and more.

QUIETER AT IDLE



SOUND DAMPENING **DOOR LINERS**

Select doors come standard with sound-absorbing liners to help reduce in-cab noise



UNPRECEDENTED **VENTILATION OPTIONS**

Choose from multiple window options -including hinged and zip-down windows. This allows you to find the perfect amount of ventilation and temperature



REVOLUTIONARY INSTALLATION

Adding or removing your doors is as simple as dropping them in and pulling them off. Easy, convenient, and takes only seconds to remove the restraint rubber strap.

ULTIMATE CLARITY WITH GLASS

FOR THE ULTIMATE IN SCRATCH RESISTANCE AND CLARITY,

nothing beats glass. It has the most optical clarity of any windshield material, and cuts the wind and harsh elements. Couple a rear panel with your windshield to reduce the dust swirl for a clean ride.



REAR PANEL

REDUCE IN-CAB DUST SWIRL BY ADDING A REAR PANEL

With a windshield and roof installed, turbulent air develops behind the cab. Add a rear panel to reduce dust intrusion from this swirl.



LOCK & RIDE REAR PANEL - GLASS

- Durable, tempered laminate glass provides a high level of scratch resistance

EV '15-18, EV LI-ION '18, EV LI ION '16, ETX '15-16, CREW 570-4 '15-18, 570 '15-18, 500 '17-18

GLASS WINDSHIELDS



TIP-OUT WINDSHIELD - GLASS

- Made of strong, optical-grade laminate safety glass
- · Provides optimal visibility and the best protection from wind, inclement weather and off-road hazards
- Minimal perimeter framework for a low profile and full visibility
- Tip-out feature lets riders adjust the windshield to an open position that allows riders to enjoy airflow in the cab

EV '15–18, EV LI-ION '18, EV LI ION '16, ETX '15–16, CREW 570–4 '15–18, 570 '15–18, 500 '17–18



LOCK & RIDE FULL WINDSHIELD - GLASS

- Provides the highest level of scratch resistance
- » 2881783 \$**599** 99

EV '15-18, EV LI-ION '18, EV LI ION '16, ETX '15-16, CREW 570-4 '15-18, 570 '15-18, 500 '17-18

POLARIS ENGINEERED™ ADVANTAGES



AIRTIGHT GASKET SEAL

RANGER® windshields feature a 360° gasket seal preventing moisture and dust from entering



MULTI-FUNCTION FEATURES

Venting options are useful for controlling airflow into the cab. This allows you to regulate the temperature inside. A low-profile exterior framework on the windshields gives an unobstructed field of vision.



REVOLUTIONARY INSTALLATION

Every Lock & Ride® windshield utilizes a unique clamp that secures your windshield with the perfect amount of hold for rough trail conditions, yet still allows for easy, tool-less removal.

MID-SIZE WINSHIELDS & REAR PANELS

DURABLE

POLY PROTECTION

LIGHT AND FLEXIBLE, poly is impact-resistant, providing long-term value and protection. Whether you choose hard coat, a general poly windshield or rear panel, you can hit the trail or job site with confidence, protection and durability.







AIRTIGHT GASKET SEAL

RANGER® windshields feature a 360° gasket seal, preventing moisture and dust from entering

VENTING OPTIONS

Venting options are useful for controlling airflow into the cab. This allows you to regulate the temperature inside.



REVOLUTIONARY INSTALLATION

Every Lock & Ride® windshield utilizes a unique clamp that secures your windshield with the perfect amount of hold for rough trail conditions, yet still allows for easy, tool-less removal.

POLY WINDSHIELDS



LOCK & RIDE FLIP-DOWN WINDSHIELD -HARD COAT POLY

- · 2 venting options: fully sealed or flip-down/remove upper half for some

EV '15–18, EV LI-ION '18, EV LI ION '16, ETX '15–16, CREW 570–4 '15–18, 570 '15–18, 500 '17–18



LOCK & RIDE VENTED WINDSHIELD -**HARD COAT POLY**

- · Frameless design for maximum visibility
- · Added vents for airflow on a hot day or defrosting on a cold day
- » 2883342 · \$499 99

EV LI-ION '18, EV LI ION '16, EV '15-18, ETX '15-16, CREW 570-4 '15-18, 570 '15-18,



LOCK & RIDE FULL WINDSHIELD -HARD COAT POLY

- Durable, optical-grade, .236"-thick polycarbonate offers outstanding rider protection 6 visibility
- · Windshield has minimal perimeter framework for full visibility

EV '15–18, EV LI-ION '18, EV LI ION '16, ETX '15–16, CREW 570–4 '15–18, 570 '15–18, 500 '17–18



LOCK & RIDE FULL WINDSHIELD -POLY

- · Durable, optical-grade, .236" thick polycarbonate offers outstanding rider protection & visibility
- Windshield has minimal perimeter framework for full visibility

EV '15–18, EV LI-ION '18, EV LI ION '16, ETX '15–16, CREW 570–4 '15–18, 570 '15–18, 500 '17–18



LOCK & RIDE HALF WINDSHIELD -POLY

- Strong, durable polycarbonate half windshield delivers a combination of protection 8 airflow into the cab
- · Half windshield offers protection from rain, sleet, spray, & off-road hazards

EV '15–18, EV LI-ION '18, EV LI ION '16, ETX '15–16, CREW 570–4 '15–18, 570 '15–18, 500 '17–18

REAR PANELS



REDUCE IN-CAB DUST SWIRL BY ADDING A REAR PANEL

With a windshield & roof installed, turbulent air develops behind the cab. Add a rear panel to reduce dust intrusion from this swirl.



LOCK & RIDE REAR PANEL - POLY TOP SELLER

- · Strong, .236" thick polycarbonate provides outstanding impact and scratch

EV 15-18, EV LI-ION 18, EV LI ION 16, ETX 15-16, CREW 570-4 15-18, 570 15-18, 500 17-18

CONVENIENCE **FEATURES**

CAB SEAL SYSTEM

» 2 SEAT • 2879385 • \$274 99

570/500/ETX '17-18, LI-ION EV & EV '15-18

» CREW - REAR • 2879657 • \$179 99 CREW 570 '15-18

EPS SYSTEM (ELECTRIC POWER STEERING)

- · Enjoy smooth, easy, precise, responsive automotive-quality power steering
- · EPS provides a light steering feel in all situations, including low-speed maneuvering through challenging
- » 2879970 · \$1.299 99

CREW 570-4 '15-18, 570 '15-18, 500 '17-18

HORN

» 2879273 • ***59** 99

EV LI-ION '18, EV LI-ION '16, EV '15-18, ETX '15-16, CREW 570-4 '15-18, 570 '15-18, 500 '17-18, '14

AUXILIARY BATTERY KIT

- · Recommended to use up to two batteries
- » 2880555 · \$299 99

EV '15-18, EV LI-ION '18, EV LI ION '16

» 2879031 · \$299 99

FV '14 AND PRIOR

REMOTE GARAGE DOOR **OPENER BY HOMELINK®**

» 2882082 • \$149 99

EV '15-18. EV LI-ION '18. EV LI ION '16. ETX '15-16, CREW 570-4 '15-18, 570 '15-18,

REVERSE WARNING ALERT

» 2880631 · \$74 99

EV '15–18, EV LI-ION '18, EV LI ION '16, ETX '15–16, CREW 570–4 '15–18, 570 '15–18,



FIELD TESTED INTERIOR

ADD SUPERIOR ALL-WEATHER FUNCTIONALITY and comfort to your RANGER® with premium Polaris Engineered Accessories[™]. Keep warm on the coldest of days with a heater kit and improve visibility with a Windshield Wiper and Washer System or Large Rear View Mirror.



8-VENT HEATER & **DEFROST SYSTEM**

CREW 570-4 '17-18, 570 '17-18, 500 '17



LARGE REAR VIEW MIRROR TOP SELLER

» 2879969 • \$**59** 99

EV LI-ION '18, EV LI-ION '16, EV '15-18, ETX '15-16, CREW 570-4 '15-18, 570 '15-18, 500 '17-18

WINDSHIELD WIPER & WASHER SYSTEM

» 2879968 · \$499 99

EV '15–18, EV LI-ION '18, EV LI ION '16, ETX '15–16, CREW 570–4 '15–18, 570 '15–18, 500 '17–18



PROTECT YOUR RIDE



ROCK GUARDS

- · Durable, stamped plate steel construction
- · Provides additional protection for side of vehicle
- · Integrated boot scraper helps keep interior clean
- » 2879974 · \$149 99

EV '15–18, EV LI-ION '18, EV LI ION '16, ETX '15–16, 570 '15–18, 500 '17–18



ROCK GUARDS CREW

» 2880333 · \$299 99

CREW 570-4 '15-18

STANDARD **BRUSHGUARDS**

PERFECT FOR: INCREASED PROTECTION AROUND LIGHTING AND FENDERS



1.25" DIAMETER STEEL TUBE CONSTRUCTION



» FRONT • 2879973 • \$249 99

» REAR • 2879972 • \$199 99

EV LI-ION '18, EV LI ION '16, EV '15-18, ETX '15-16, 570 '15-18, 500 '17-18

HMW A-ARM GUARDS

- Lightweight HMW (high molecular weight) polyethylene construction protects against
- Molded specifically for the RANGER* front suspension
- Mounting hardware included

		SIDE	PART NUMBER	PRICE
		FRONT	2880550	» \$199 99
		REAR	2880551	» \$199 ⁹⁹

EV '15–18, EV LI-ION '18, EV LI ION '16, ETX '15–16, CREW 570–4 '15–18, 570 '15–18, 500 '17–18











LOCK & RIDE BED EXTENDER/DIVIDER

- Installs in any location in the box to secure any cargo
- · Use it to extend or divide the cargo box
- » 2879977 · \$249 99
- EV '15–18, EV LI-ION '18, EV LI ION '16, ETX '15–16, CREW 570–4 '15–18, 570 '15–18, 500 '17–18

LOCK & RIDE CARGO BOX

- · Rugged roto-molded construction locks for security and is water-resistant
- · Low-profile design retains additional hauling capacity on top of vault
- · Sliding drawer features foam padding and adjustable dividers
- · Fits perfectly in the bed of your RANGER", pickup box or full-size SUV
- » 2877033 · \$329 99

EV '11-18, EV LI-ION '18, EV LI ION '16, ETX '15-16, CREW 570-4 '14-48, CREW 500-4 '13, 800 '13-14, 570 '14-18, 500-4 '11, 500 '11-18, 400 '11-14

CARGO BED MAT

- Non-slip surface to better secure loads
- · Protect the cargo bed from scratches and
- · Lifts out & is easy to clean
- · Can be cut to access factory tie-down cleats
- » 2881485 · \$99 99

EV '11-18, EV LI-ION '18, EV LI ION '16, ETX '15-16, CREW 570-4 '14-18, CREW 500-4 '13, 800 '13-14, 570 '14-18, 500-4 '11, 500 '11-18, 400 '11-14

LOCK & RIDE

EXCLUSIVE AND AVAILABLE ON ALL POLARIS® VEHICLES, LOCK & RIDE® ACCESSORIES LET YOU QUICKLY CHANGE FROM ONE TASK TO ANOTHER WITH HUNDREDS OF OPTIONS.

WITH THE FLIP OF A LEVER, LOCK & RIDE" PLUNGERS USE OUTWARD PRESSURE TO EXPAND FOR A SECURE FIT.









CARGO MAX SYSTEM

LOCK & RIDE TIP-DOWN HEADACHE RACK

- · Tip-down feature converts from rear cab protection to versatile bed rack
- Designed to accept multiple accessories, including coolers, storage hoxes and more
- » 2879976 \$349 99

EV '15-18, EV LI-ION '18, EV LI ION '16, ETX '15-16, CREW 570-4 '15-18, 570 '15-18,

CARGOMAX SYSTEM

- · Comes standard with a support bar that ties the two sides together for a sturdy cargo hold
- · Adjustable utility hooks provide more options for hanging tools, cords or gear
- Two sides and a support bar included
- » 2882177 **\$499** 99

EV LI-ION '18, EV LI ION '16, EV '15-18, ETX '15-16, CREW 570-4 '15-18, 570 '15-18,

LOCK & RIDE BED RAILS

· Heavy-duty steel construction with a rugged powdercoat finish

· Works with Tip-Down Headache Rack

- · Features several additional tie-down points for load securing options
- » 2882053 · \$129 99

EV LI-ION '18, EV LI ION '16, EV '15-18, ETX '15-16, CREW 570-4 '15-18, 570 '15-18, 500 '17-18



LOCK & RIDE XL STORAGE BOX

- Extra large storage capacity box with lid secured by four rubber clasps
- Includes internal dividers and reversible lid
- Use with internal storage bags to organize your gear
- Dimensions: 37" x 16" x 21"
- » 2881128-070 \$169 99

EV LI-ION '18, EV LI ION '16, EV '11-18, ETX '15-16, CREW 570-4 '14-18, CREW 500-4 '13, 800 '12-14, 570 '14-18, 500-4 '11-12, 500 '11-18, 400 '11-14

Insert up to 3 XL accessory bags in box for additional organized storage



XL SOFT SIDE COOLER

» 2881428 · \$39 99

XL TRAIL BAG

» 2881130 · \$39 99



XL TOOL BAG

» 2881129 • **39** 99



» 2881131 • ***79** 99



FIRE **EXTINGUISHER** HOLDER

- · Quick-release strap allows for easy access
- » 2882158 · \$79 99
- EV LI-ION '18, EV LI ION '16, EV '15–18, ETX '15–16, CREW 570–4 '15–18, 570 '15-18, 500 '17-18



TIE-DOWN RATCHET STRAPS

- » RED 2859047-01 \$19 99
- » BLACK 2859047-02 \$19 88





RIDE & REPAIR **ESSENTIALS KIT**

- » 2881207 · \$99 99
- ALL RANGER MODELS



STORAGE BOX

570/500/ETX '15-17, LI-ION EV & EV '15-17, CREW 570 '15-17



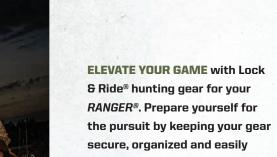
LOCK & RIDE CHAINSAW MOUNT

» 2879354 · \$129 99

EV LI-ION '18, EV LI ION '16, EV '11-18, ETX '15-16, CREW 570-4 '14-18, CREW 500-4 '13, 800 '13-14, 570 '14-18, 500-4 '11, 500 '11-18, 400 '11-14

WHEN ON THE HUNT

YOUR GAME



LOCK & RIDE DOG KENNEL

· High-tension spring door opens from either side for versatility and removal

accessible for the day ahead.

- Drain holes in the bottom
- Rubber feet seamlessly fit in the indentations of the RANGER" Gear Vault for a secure fit
- Lightweight with a molded handle in the
- · Ideal for medium or large breed hunting
- · Measures 34" x 24", allowing you to fit two
- » 2882354 **\$249** 99

EV LI-ION '18, EV LI ION '16, EV '15-18, ETX '15-16, CREW 570-4 '15-18, 570 '15-18, 500 '17-18



BY KOLPIN® » 2881574 • \$44 99

RHINO GRIP® XL

» 2881575 · \$64 99 ALL RANGER® MODELS

ALL RANGER® MODELS



RATCHETING RHINO **GRIP® XL BY KOLPIN®**

» 2881621 • **\$4** 99



POLARIS' GUN BOOT' BY KOLPIN'

• Works with shotgun or rifle

Polaris® is proud to partner with Kolpin Outdoors®, an industry leader in off-road accessories and the premier name in gun boots and mounts.

Our line of Kolpin® accessories is designed to fit and tested

to work perfectly with your Polaris RANGER®.

- Padded interior, dustproof, water-resistant
- » BLACK 2872677 ***59** 99
- » MOSSY OAK® BREAK-UP® 2872677-419 **989** 99

Fits Polaris[®] Lock & Ride[®] Gun Scabbards







EV LI-ION '18, EV LI ION '16, EV '11-18, ETX '15-16, CREW 500-4 '13, 800 '13-14, 570 '14-18, 500 '11-18, 400 '11-14



LOCK & RIDE GUN RACK 6

- · Adjustable to store guns at an angle or vertical (shown at angle)
- Holds 6 rifles or shotguns securely with soft rubber V-grips
- · Stock is secured in place with a soft molded rubber inlay along
- Rack can be adjusted into 3 positions based on the height of your firearms
- » 2882159 · \$379 99

XP 900 '13–18, XP 570 '15–16, XP 1000 '17–18, XP 1000 HL '18, DIESEL '14–17, CREW XP 900 '14–18, CREW XP 570 '15–16, CREW XP 1000 '17–18, CREW DIESEL '16–17, CREW 570–6 '17,





30, 60, 105 QUART FEATURES



Carry a fully



















» 2882185 • 60 QUART • SHOWN • \$**29** 99

2882438 · 30 OUART · \$24 99



SEAT CUSHION

» 2882179 • 60 QUART • SHOWN

» 2882507 • 30 QUART • ***59** 99 **COOLER WHEELS**

» 2882180 • 60 QUART • ***89** **



» 2882183 • **\$9** 95



2859047-01 • RED

TIE-DOWN STRAPS

QUICKSTRAP

» 2882187 · \$39 99

ROXES

ALL COOLERS, POLARIS

» 2859047-02 • BLACK

ALL COOLERS

POLARIS NORTHSTAR® COOLER ACCESSORIES



DIVIDERS

2882186 • 30 QUART

COMES WITH ONE







BOTTLE OPENER

ALL COOLERS

DEPENDABLE. TOUGH. BUILT FOR THE OFF-ROAD. Tested 1,200+ pulls at max load, so it works when you need it to




Sealed motor & heavy duty gears OPERATE FULLY SUBMERGED UNDERWATER

MILITARY tested & approved

FULLY INTEGRATED mount & wiring













WINCHES

Built to withstand 20° F temperatures

MILITARY tested & approved

PREMIUM FEATURES FOR TOP-OF-THE-LINE POWER



PRO HEAVY DUTY SERIES

WIRELESS REMOTE

- · Included with all Pro HD winches
- · Up to 50' range with LED indicator

ALUMINUM FAIRLEAD

DEPENDABLE. TOUGH. BUILT FOR THE OFF-ROAD

- · Extends rope life, corrosion-resistant
- SYNTHETIC ROPE
- · Superior flexibility, great strength, lightweight



driveline stress

contacts fairlead

· Great for plowing, prevents overlifting

Winch stops when collar on rope

Winch stops when

COLLAR

PULLING POWER FOR EVERYDAY USE & PERFORMANCE



HEAVY DUTY SERIES

- · Cut steel gears for improved durability
- Steel snool can handle extreme loads
- · 40% guieter near-silent free spooling
- · Sealed motor and drivetrain
- · High-powered contactor
- · Integrated wiring and mount plates ensure perfect fit

FULL-SIZE

POLARIS° PRO HD 6,000 LB. WINCH

- · Our most powerful winch ever, perfectly matched to your machine
- · Already wired to easily install winch
- » // 1// 2882716 ***849** ** XP 1000 '18

AVAILABLE FALL 2017

» 2881668 • **\$849** 99

• 50' (15.2 m) synthetic rope

vehicle frame

XP 1000 '17, XP 900 '13-18, XP 570 '16, DIESEL '14-18, 570 FULL-SIZE '15, CREW XP 1000 & 900 '13-18, CREW DIESEL '14-18, CREW 570 FULL-SIZE '15

Mounts in designated locations on the

MID-SIZE & 570 FULL-SIZE

Mounts in designated locations on the

POLARIS® PRO HD 4,500 LB. WINCH

 Low-voltage operation preserves the battery charge life of your RANGER*

FULL-SIZE

- · Already wired to easily install winch controls
- » // 1// 2882715 \$**749** 99

XP 1000 '18 AVAILABLE FALL 2017

» 2881666 • ***749** 99

XP 1000 '17. XP 900 '13-18. XP 570 '16 DIESEL '14–18, 570 FULL-SIZE '15, CREW XP 1000 & 900 '13-18. CREW XP 570 '16, CREW DIESEL '14-18, CREW 570 FULL-SIZE '15

• 50' (15.2 m) synthetic rope

vehicle frame

» 2881670 · \$**749** 99 570 FULL-SIZE '16-18, CREW 570 FULL-SIZE '16-18.

570/500/ETX '15–18, LI-ION EV & EV '15–18, CREW 570 '15–18





FULL-SIZE

POLARIS® HD 4,500 LB. WINCH TOPSELLER

 Reliable pulling power with 4.500 lb. pull rating

Steel cable and steel roller fairlead

· Wired remote included

· Already wired to easily install winch controls

» // 1 / 2882714 · \$599 99

XP 1000 '18 AVAILABLE FALL 2017 » 2881667 • \$**599** 99

XP 1000 '17, XP 900 '13-18, XP 570 '16, DIESEL '14–18, 570 FULL–SIZE '15, CREW XP 1000 & 900 '13–18, CREW XP 570 '16, CREW DIESEL '14-18, CREW 570 FULL-SIZE '15

MID-SIZE & 570 FULL-SIZE

POLARIS® HD 3.500 LB. WINCH TOPSELLER

- · 3,500 lbs. pulling capacity
- 50' of 7/32" high-strength steel cable
- . Fully sealed contactor, motor, and drive gears
- Durable corrosion-resistant finish
- » 2881669 · \$449 99

570 FULL-SIZE '16—18, CREW 570 FULL-SIZE '16—18, 570/500/ETX '15—18, LI-ION EV & EV '15—18, CREW 570 '15—18

UPGRADE YOUR POLARIS® HD WINCH WITH THESE ACCESSORIES



POLARIS* WIRELESS WINCH REMOTE

- Allows for remote operation of Polaris* HD winch
- Direct plug and play opera » 2879316 \$129 99
- Works with 2882714, 2881667, 2881669

POWER CONTROLLER

- fingertips
 » 2883247 • \$39 99
- XP 1000 '18 NEW
 - AVAILABLE FALL 2017 » 2879227 · \$39 99
 - CREW XP 1000 & 900 '13-18, CREW XP 570 '16, CREW DIESEL '14-18, CREW 570 FULL-SIZE '15



AUTO-STOP WINCH UPGRADE KIT

» 2881692 • \$**99** 99 Works with 2881667 & 2881669



SYNTHETIC **WINCH ROPE**

» 2879188 • \$**169** 99

4500 WINCH SERIES » 2879187 • **129** 99

» 2878888 • ***74** ⁹⁹ **_NEW**

WINCH WIRING KIT

» 2881684 · \$29 99

POLARIS® PRO HD WINCH UPGRADE

- Machined from billet aluminum and weighs less than common steel fairleads
- · Installs easily in place of stock fairlead
- Not included but requires winch rope (not compatible with steel cable)

» 2881693 • ***99** • •

XP 900 '13-18, XP 570 '15-16, XP 1000 HL '18, XP 1000 '17, EV LI-ION '18, EV LI ION '16, EV '11-18, ETX '15-16, DIESEL '11-16, CREW XP 900 '14-18, CREW XP 570 '15-16, CREW XP 1000 '17-18

▲ **REQUIRED** FOR POLARIS® PRO HD & POLARIS® HD WINCH INSTALLATION

* NOT REQUIRED FOR 2018 XP 1000 WINCHES

BATTERY CONNECTION CABLES

- Necessary component to connect your accessory busbar to the vehicle battery
- » FULL-SIZE 2879388 \$34 99 XP 900 '13-18, XP 570 '15-16, XP 1000 HL '18, XP 1000 '17, DIESEL '14-17, CREW XP 1000 '17
- » FULL-SIZE CREW 2879685 \$49 99

CREW XP 900 '14-18, CREW XP 570 '15-16, CREW XP 1000 '17-18 CREW DIESEL '16-17

» MID-SIZE • 2879990 • \$39 99 ETX '15-16, 570 '15-18, 500 '17-18

your vehicle to minimize slack

» MID-SIZE CREW • 2880929 • **\$39** 99 ETX '15-16, CREW 570-4 '15-18, 570 '15-18, 500 '17-18

• Wires are cut to the precise length of



THE POLARIS ENGINEERED ADVANTAGE

INSTALLATION

With the integrated Lock & Ride® attachment points, you can easily drive up to the plow frame, attach and b plowing in moments.




ROBUST PLOW FRAME

Constructed of heavy-duty steel with e-coated rust protection, giving you a durable system you can rely on season after season.




SHEAR PIN PROTECTION

Engineered to protect your vehicle, shear pins act as a fail-safe point in the instance of accidental collision or over- exertion of the plow system.



BLADE MATERIAL

Durable poly and steel blades are designed to push more. Choose a steel blade for longevity and increased rigidity or a lightweight non-stick, poly blade that's easier on plowing surfaces.



CONVENIENT CONTROL

Lift and angle your blade right from the driver seat with the addition of hydraulics on the Glacier® Pro HD Plow System.



ANGLE YOUR BLADE
RIGHT FROM YOUR SEAT
WITH THE GLACIER' PRO
PLOW HYDRAULIC
ANGLE SYSTEM

*GLACIER PRO

PLOW SYSTEM

HYDRAULIC CONTROL FOR EXTREME

A robust frame and tough blades, combined with a convenient hydraulic angle system. allow your Glacier® Pro HD to move serious snow while you remain comfortable. Thanks to Lock & Ride® technology, the Pro HD comes standard with a convenient kickstand attachment to the plow frame, giving you the easiest attachment.



DRIVE-UP. LINK UP.

The auto-retracting frame kickstand allows for convenient drive-in plow frame hook-up.



OPTIONAL HYDRAULIC CONTROL

Control the blade without leaving the comfort of your cab by adding hydraulic lift and angle systems exclusive to Glacier® Pro HD.



FULL-SIZE

XP 1000 '18, XP 1000 '17, XP 900 '13–18, XP 570 '16, DIESEL '14–18, 570 FULL-SIZE '15, CREW XP 1000 & 900 '13–18, CREW XP 570 '16, CREW DIESEL '14–18, CREW 570 FULL-SIZE '15



MID-SIZE + 570 FULL-SIZE



STEP 1 SELECT A MOUNT

GLACIER" PRO HD PLOW MOUNT NOT REQUIRED FOR XP 1000 '18

» 2879106 · \$149 99

SELECT A FRAME GLACIER' PRO HD PLOW PUSH FRAME ANAWAY » 2883255 · **\$1,049** 99

ALL FULL-SIZE RANGER®

STEP 2

REPLACEMENT SHEAR PIN » 2204829 • **\$4** 99

PLOWING WITH TRACKS? GLACIER® PRO HD

TRACK EXTENSION » 2879871 · \$449 99

STEP 3

CONFIGURE PLOW

SELECT A LIFT METHOD GLACTER" PRO HD PLOW HYDRAULIC LIFT SYSTEM » 2883410 · \$499 99

XP 1000 '18 FALL AVAILABILITY

» 2879220 • **\$499** 99 ALL OTHER FULL-SIZE

POLARIS° PRO HD 6000 LB. WINCH

STEP 4 SELECT A BLADE

» 2883409 · **\$549** 99

FALL AVAILABILITY

» 2879224 · \$**549** 99

ALL OTHER FULL-SIZE

XP 1000 '18

GLACIER' PRO HD PLOW ADD AN ANGLE SYSTEM BLADE - 72" POLY GLACIER" PRO HD PLOW » 2879317 • ***599** ** HYDRAULIC ANGLE SYSTEM

> GLACIER® PRO HD PLOW BLADE - 72" STEEL » 2879874 · \$449 99

SELECT ACCESSORIES

POWER CONTROLLER » 2879227 · \$39 99 ALL OTHER FULL-SIZE

> » 2883247 • **39** 99 XP 1000 '18 AVAILABLE FALL 2017



Lift and change the angle of the plow blade with the Power Controller

Hydraulic Systems

STEP 1

SELECT A MOUNT

MID-SIZE GLACIER® PRO HD PLOW MOUNT » 2880261 · \$249 99

» 2205527 · \$6 99

STEP 3 CONFIGURE PLOW

MID-SIZE GLACIER° PRO HD PUSH FRAME » 2880260 · \$449 99

STEP 2

SELECT A FRAME

REPLACEMENT SHEAR PIN POLARIS® HD

3500 LB. WINCH SEE WINCHES FOR

SELECT A LIFT METHOD

POLARIS® PRO HD

4500 LB. WINCH

SELECT A BLADE

ADD AN ANGLE SYSTEM

GLACIER® PRO HD PLOW HYDRAULIC ANGLE SYSTEM » 2880266 • \$**599** 99

» 2880269 · \$399 95

GLACIER® PRO HD PLOW 66" STEEL BLADE » 2880268 · \$349 99

STEP 4

72" STEEL BLADE

66" POLY BLADE

» 2880270 · \$449 99

GLACIER® PRO HD PLOW

STEP 5 SELECT ACCESSORIES

POWER CONTROLLER » 2879227 · \$39 9



Change the angle of the plow blade with the Power Controller

SELECT ACCESSORIES

PLOW BLADE SNOW DEFLECTOR

» 72" · 2858541 · \$59 99 » 66" · 2879866 · \$79 99

» 60" · 2871808 · \$59 99

QUICK RELEASE SKID SHOES

· Helps prevent blade wear

· Hardened steel for industrial strength

» PRO HD 2205223 • \$29 99

COIL SPRING SPACER

Keep the front end of the vehicle up and improve ride quality when using a plow on strut or A-arm vehicles

» 2872655 · \$15 99

WEAR BARS

» 72" · 2879864 · Protect your plow blade and minimize wear on the actual blade by

» HD 72" • installing Wear Bars 2879875

» HD 66" • \$104 99 sgg 99

» 66" · 2879867

» 52" · 2877210 \$3L 2879868

» 60" · 2871806

PLOW MARKER

· Helps driver monitor plow blade position

· Sold in pairs

» 2872726 · \$19 99

PLOW LINK

» 2204974 · \$14 99

ADDITIONAL PLOWING ACCESSORIES AT

*GLACIER HD PLOW SYSTEM


MAKE QUICK WORK OF THE SMALLER JOBS

Move some snow with the robust and capable Glacier® HD plow system, and discover why a major snowfall can be a the highlight of your week. With a robust frame, beefy poly and steel blade options, convenient Lock & Ride® mounting and dismounting and amazing value, Glacier® HD is a great choice in the dead of winter.



FULL-SIZE

XP 1000 '18, XP 1000 '17, XP 900 '13–18, XP 570 '16, DIESEL '14–18, 570 FULL-SIZE '15, CREW XP 1000 & 900 '13–18, CREW XP 570 '16, CREW DIESEL '14–18, CREW 570 FULL-SIZE '15





MID-SIZE + 570 FULL-SIZE

570 FULL-SIZE '16-18, 570/500/ETX '10-18, LI-ION EV & EV '15-18, CREW 570 '10-18, CREW 570 FULL-SIZE '16-18



SIEPI	
SELECT A MOU	JNT

GLACIER® HD PLOW MOUNT NOT REQUIRED FOR XP 1000 '18

» 2879106 • \$149 99

GLACIER® HD PLOW FRAME ANAWE » 2882927 • \$449 99

» 2204829 • \$4 99

REPLACEMENT SHEAR PIN

STEP 2 SELECT A FRAME

POLARIS° HD 4500 LB. WINCH

SELECT LIFT METHOD

SEE WINCHES FOI FITMENT P. 70-71

STEP 3

STEP 4 SELECT A BLADE

GLACIER® HD PLOW
BLADE - 72" STEEL MINGUE

» 2880270 • \$449 99

GLACIER® HD PLOW BLADE - 66" POLY » 2880269 · \$399 99

GLACIER® HD PLOW BLADE - 66" STEEL » 2880268 · \$349 99

STEP 1 SELECT A MOUNT

GLACIER® HD PLOW MOUNT

» 2879105 · \$149 99

SELECT A FRAME

GLACIER® HD PLOW FRAME » 2882927 • **\$449** 99

REPLACEMENT SHEAR PIN » 2205527 • \$6 99

SELECT A LIFT METHOD

POLARIS° HD 3500 LB. WINCH SEE WINCHES FO

GLACIER® HD PLOW BLADE - 66" POLY

SELECT A BLADE

resistant blade is best for impact absorption needed for serious

» 2880269 · \$399 99

GLACIER® HD PLOW BLADE - 66" STEEL » 2880268 · \$349 99

SELECT ACCESSORIES

PLOW BLADE SNOW DEFLECTOR

- » 72" · 2858541 · \$59 99
- » 66" · 2879866 · \$79 99
- » 60" · 2871808 · \$59 99
- QUICK RELEASE SKID SHOES
- · Helps prevent blade wear

» HD • 2205071 • \$24 99

- · Hardened steel for industrial strength
- · Keep the front end of the vehicle up and improve ride quality when using a plow on strut or A-arm vehicles

COIL SPRING SPACER

» 2872655 · \$15 99

WEAR BARS

- · Protect your plow blade and minimize wear on the actual blade by installing Wear Bars
- » 72" · 2879864

» HD 72"•

2879875

» 66" · 2879867

2879868

- \$39 g » HD 66" • » 52" · 2877210
- » 60" · 2871806
- **PLOW MARKER**
 - Helps driver monitor plow blade position
 - · Sold in pairs
 - » 2872726 · \$19 99
- » 2204974 · \$14 99

PLOW LINK

ADDITIONAL PLOWING ACCESSORIES AT POLARIS.COM/SHOP

Polaris[®] and Pro Armor[®] developed a deep partnership thanks to having similar histories and a passion for producing products that enhance vehicle performance. Each wheel and tire Pro Armor® designs and engineers for Polaris' off-road vehicles performs perfectly in the intended environment for its intended use. Developed, tested and produced in partnership so you can tackle the terrain ahead.

TRIPLE-BELTED SIDEWALLS

Sidewalls can be a vulnerable area of any off-road tire. Rocks jump out at your machine and tear into sidewalls. Thanks to reinforced construction in this critical area, Pro Armor® resists when others fail.

10-PLY

Pro Armor® builds the toughest tires to keep you running when the terrain turns tough. A higher ply rating means added protection. Choose your tire and ply rating based on use and overall performance needs.

DUAL COMPOUNDS

You don't ride or drive in just one type of terrain, so Pro Armor® builds certain tires with multiple wear zones. A dual-durometer design allows the tire to wear better with softer outer lugs and harder inner lugs.

3,000

Pile on the miles with Pro Armor tires. Every tire is designed and constructed with longevity in mind. With ratings of 4,828 TIRE: DUAL-THREAT

WHEEL: BUCKLE ACCENT

kilometers and beyond, you are assured long life and performance.

KNOW YOUR TIRES

DIMENSIONS 28" × 9" R14

TREAD DEPTH means more grip and for improved vehicle cleaner performance performance

PLY RATING A lighter tire makes Indicates the overall load capability of the tire

SIDEWALL BELTS Sidewall belts resistance to

sidewall punctures

LOAD RATING Tires with higher load ratings can handle more weight

Increases grip and performance in the sand

TRAIL



PRO ARMOR® **DUAL-THREAT**

- Dual-compound technology and radial construction offer performance in all terrains
- Softer durometer rubber on outer edge for overall superior grip and feel
- Harder durometer rubber in the middle for increased traction during acceleration and longer tread life

			TREAD DEPTH	TIRE WEIGHT	PLY RATING	SIDEWALL BELTS	LOAD RATING
	26R14	FRONT	16mm	27 lbs	10	3	910 lbs
		REAR		30 lbs			1,11() lbs
	0001//	FRONT		30 lbs			1,110 lbs
	29R14	REAR		35 lbs			1,320 lbs

FRONT

26" × 9" R14 · FRONT

26" × 11" R14 · REAR

29" × 9" R14 · FRONT 5416342 • \$199 99

29" × 11" R14 · RFAR

5416343 •\$209

5416340 · \$159 99

5416341 • \$169 99

REAR







PRO ARMOR® ATTACK 2.0 NIN

- Engineered for excellent hard-pack performance
- · Dual-compound technology and radial construction offer performance in all terrains
- · Tight tread pattern for quieter ride

V X A

• Unique, full-face tread design



TRE DEP				LL LOND
25n	nm 32	lbs 10	3	1,110 lbs

PRO ARMOR® ATTACK

• Wider spaced lugs provide more grip in softer terrain

26" × 9" R14 · FRONT · 5415613 · \$139 99

26" × 11" R14 · REAR · 5415614 · \$149 99

• The best all-purpose tire for all-season traction in any terrain

· Harder durometer lugs promote extended wear, increasing tire life



TREAD PATTERN



ATTACK 2.0 VS. ATTACK

- Tighter Tread Pattern = hard pack
- Dual-Durometer Lug = Increased grip & traction ride in all terrain
- 10-Ply Rated = Increased
- · Larger size offering in 28" = More ground clearance & trail traction

TREAD PATTERN



NT 28 lbs 910 lbs

WHEEL SIZE

UTILITY



PRO ARMOR HARVESTER®

- · All-around work horse with tread life of 5 000 miles
- Tread pattern designed to withstand anything from the farmyard to the pastures and the trail
- With 10-ply, it can carry the load day in and day out



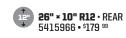
28" × 10" R14

FRONT/REAR ///

5416347 • \$194 99







		TREAD DEPTH	WEIGHT	PLY RATING	SIDEWALL BELTS	LOAD RATING
26R12	FRONT	16 mm	24 lb		3	855 տ
EBKIE	REAR		32 lb	10		1,320 lb
27R14	FRONT/REAR		32 lb	10	3	1,320 lb
28R14	FRONT/REAR		34 _{lb}			1,320 ம

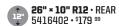




PRO ARMOR® PRESERVE™ **■N**■**N**■

- Turf-friendly for areas where low-impact from tire tread is needed
- · Rounded profile and special tread pattern to limit footprint









	TREAD DEPTH	WEIGHT	PLY RATING	SIDEWALL BELTS	LOAD RATING
26R12 FRONT		24 lbs			855 lbs
26R12 REAR	16 _{mm}	26 lbs	10	3	1,320 lbs
27R14 FRONT/REAR		28 lbs			1,390 lbs






PRO ARMOR® XD-K

- 26" Aramid fiber-belted tire to tackle any terrain
- Unique full-face tread design
- · Harder durometer lugs promotes



	TREAD DEPTH	WEIGHT	PLY RATING	SIDEWALL BELTS	LOAD RATING
FRONT	01.7	28 lbs		3/1	935 lbs
REAR 31.7mm	32 lbs	8	KEVLAR°	1,100 lbs	



ROCK



PRO ARMOR® CRAWLER XR

- · Wanna race? This tire grips it all, from the trail to the rocks
- · Square block profile for even surface contact
- · A tougher durometer than the XG to take on the toughest



14" 28" * 10" R14 · FRONT/REAR · 5415536 · \$189 99

TREAD	WEIGHT	PLY	SIDEWALL	LOAD
DEPTH		RATING	BELTS	RATING
16mm	32 lbs	8	3	1,140 lbs



SINGLE-DUROMETER

Smaller lug height and single-durometer gives this high-speed tire added construction and lateral stability when cornering. Its unique lug design excels in hard-packed, fast terrain.





PRO ARMOR® CRAWLER XG

- Big or small, these tires crawl them all
- · A soft, sticky compound makes this tire ideal for both rock crawling and desert running
- · 8-ply, triple-belted ballistic sidewalls resist punctures



28" × 10" R15 · FRONT/REAR · 5416346 · \$194 99

TREAD	WEIGHT	PLY	SIDEWALL	LOAD
DEPTH		RATING	BELTS	RATING
20mm	32 lbs	8	3	1,110 lbs



DUAL-DUROMETER

REAR

With its taller lug height and dual-durometer construction, this tire has the perfect balance between high-speed performance, durability and flex in order to grip slick rock.





PRO ARMOR® DAGGER

- · From the trails to the pits, this tire gets you through
- · Deep, self-cleaning lugs and wide tire design for exceptional mud pit
- · Rounded profile and full lug pattern for on-trail comfort



27" × 9" R14 · FRONT 5415617 · \$209 99



























A AMPLIFY

ACCENT:	FRONT 14" × 7" · 1522956-266	\$139 ⁹⁹
	REAR 14" × 8" · 1522957-266	\$149 ⁹⁹
MATTE BLACK:	FRONT 14" × 7" · 1522956-458	\$119 ⁹⁹
	REAR 14" × 8" · 1522957-458	\$12999

B BUCKLE

ACCENT:	FRONT 14" × 7" • 1522544-266 REAR 14" × 8" • 1522545-266	
MATTE BLACK:	FRONT 14" × 7" · 1522544-458 REAR 14" × 8" · 1522545-458	

© COMBAT NEW (BEADLOCK RINGS INCLUDED)

ACCENT:	14" × 7" · 1523284	\$199 ⁹⁹
MATTE BLACK:	14" × 7" · 1523283	\$189 ⁹⁹

D CYCLONE NEW

ACCENT:	15" × 7" · 1523184-2
MATTE BLACK:	15" × 7" • 1523184-4

■ FLARE ■NEW

CCENT:		\$129 ⁹⁹
NATTE BLACK:	15" × 7" · 1523102-458	\$109 ⁹⁹

F HALO NEW (BEADLOCK RINGS INCLUDED

ACCENT:	\$21999
MATTE BLACK:	\$199 ⁹⁹

G HEXLR (BEADLOCKS SOLD SEPA

MATTE BLACK:	15" × 7" · 1522435-458	\$2299

H REBLR (BEADLOCKS SOLD SEPARATELY)

MATTE DI ACK.	FRONT 14" × 7" • 1522238-458	920ne9
IVIATTE BLACK:	FRUNT 14 × / • 1022238-408	,E09
	1/11 01 1500000 1150	\$00000

I SIXR

MATTE BLACK:	FRONT 14" × 7" • 1521507-521	
	REAR 14" × 8" • 1521508-521	\$119 ⁹⁹
LUSTER:	FRONT 14" × 7" · 1521507-410	\$139 ⁹⁹
	REAR 14" × 8" • 1521508-410	\$ 144 99

① SHACKLE

ACCENT:	FRONT 14" × 7" • 1522546-266 REAR 14" × 8" • 1522547-266	
MATTE BLACK:	FRONT 14" × 7" • 1522546-458 REAR 14" × 8" • 1522547-458	

WYDE

ACCENT:	15" × 7" • 1522550-266	₈ 19
MATTE BLACK:	15" × 7" • 1522550-458	\$ 17

REPLACEMENT CAPS



12MM × 1.5 SPLINED LUG NUTS

- » 2879332 16 SPLINED LUG NUTS WITH
- » 2879331 · 4 SPLINED LUG NUTS WITHOUT WRENCH \$11 99
- » 2204966 SPLINED LUG WRENCH •7 99
- ALL RANGER® MODELS

LUGS

82 POLARIS.COM/SHOP



» 1521509-410 · LUSTER · \$9 99

» 1522243-410 · LUSTER · \$19 99

» 1522243-458 · MATTE BLACK · \$19 99

» 1521509-521 • MATTE BLACK • ***9** 99

AMPLIFY, BUCKLE, COMBAT, CYCLONE, FLARE, HALO, REBLR, SHACKLE, SIXR, SPLIT,

POLARIS® CAPS









- » 5453209-410 · LUSTER · \$9 99
- » 5453209-458 MATTE BLACK ***9** 99 AMPLIFY, BUCKLE, COMBAT, CYCLONE, FLARE, HALO, REBLR, SHACKLE, SIXR, SPLIT,
- » 1523015-410 · LUSTER · *9 99
- » 1523015-458 MATTE BLACK \$9 99
- » 1523063-458 · MATTE BLACK · \$9 99



14" FORGED **BEADLOCK RINGS**

- Only used on REBLR wheels
- · BEADLOCK rings sold individually
- » VOODOO BLUE 1522244-619 • ***79** **
- » MACHINED
- 1522244-266 \$79 99
- » WHITE 1522244-133 ***79** ••
- » INDY RED
- » ORANGE CRUSH 1522244-589 ***79** **

15" FORGED BEADLOCK RINGS NOT SHOWN

- Only used on HEXLR wheels
- Beadlock rings sold individually
- » BRIGHT WHITE 1522240-133 * **99** **
- » MACHINED 1522240-266 ***99** **
- » INDY RED 1522240-293 • **99** • •
- » ORANGE CRUSH 1522240-589 • **99** 99
- » VOODOO BLUE 1522240-619 • \$99 99

REPLACEMENT FORGED BEADLOCK **RINGS - BLACK**

- Only used on COMBAT and HALO wheels
- » 14" 1523146-458 ***49** •
- » 15" 1523147-458 ***54** 99

TIRE SEALANT

- » 32 OZ. 2830484 \$**19** 99
- » 1 GALLON 2830485 \$**69** 99
- » 5 GALLON 2830486 • **\$289** 99
- » 5 GALLON PUMP 2830487 · \$129 99

Using your tire and wheel selection, select your set, and order by visiting your local Polaris* dealer or learn more at **Polaris.com**.

TIRES	ATTACK *ALL RANGER	DAGGER *ALL RANGER	DUAL-THREAT 26" *ALL RANGER	DUAL-THREAT 29" -MY18 XP 1000 ONLY	PRESERVE 27" *RANGER XP	HARVESTER 27" *RANGER XP	HARVESTER 28" *MY18 XP 1000 ONLY	CRAWLER XR 28" -MY18 XP 1000 ONLY
AMPLIFY	2882390	2882392	2883138	2883146	2883208	2882388	2883225	2882394
Accent	\$1,199 ⁹⁹	\$1,199 ⁹⁹	\$ 1,249 99	\$ 1,399 99	\$ 1,299 ⁹⁹	\$1, 299 99	\$ 1,399 ⁹⁹	\$ 1,299 99
AMPLIFY	2882391	2882393	2883139	2883147	2883209	2882389	2883226	2882395
Matte Black	\$1,099 99	\$1, 099 ⁹⁹	\$ 1,149 99	\$1,299 ⁹⁹	\$ 1,199 ⁹⁹	\$1,1 99 ⁹⁹	\$ 1,299 ⁹⁹	\$1,199 ⁹⁹
BUCKLE	2881335	2881337	2883140	2883148	2883203	2882383	2883220	2881343
Accent	\$ 1,199 ⁹⁹	\$ 1,449 99	\$ 1,249 ⁹⁹	\$ 1,399 ⁹⁹	\$ 1,299 ⁹⁹	\$ 1,299 ⁹⁹	\$ 1,399 ⁹⁹	\$ 1,299 99
BUCKLE	2881336	2881338	2883141	2883149	2883204	2882384	2883221	2881344
Matte Black	\$ 1,099 ⁹⁹	\$1,349 ⁹⁹	\$1,149 99	\$ 1,299 ⁹⁹	\$ 1,199 ⁹⁹	\$1,199 ⁹⁹	\$ 1,299 99	\$ 1,199 99
COMBAT Accent *BEADLOCKS PRE- MOUNTED			2883217 \$ 1,549 99	2883219 \$ 1,699 ⁹⁹				2883213 \$ 1,599 99
COMBAT Matte Black *BEADLOCKS PRE- MOUNTED			2883216 \$1,449 99	2883218 \$1,599 99				2883212 \$ 1,499 99
REBLR Matte Black *BEADLOCKS SOLD SEPARATELY	2881381 \$ 1,249 99	2881383 \$1,499 99						2881386 \$ 1,399 99
SHACKLE	2881347	2881349	2883142	2883150	2883205	2882385	\$ 1,399 99	2881355
Accent	\$1,199 99	\$1,449 99	\$ 1,249 99	\$ 1,399 99	\$ 1,299 99	\$ 1,299 99		\$ 1,299 99
SHACKLE	2881348	2881350	2883143	2883151	2883206	2882386	2883223	2881356
Matte Black	\$1,099 ⁹⁹	\$ 1,349 99	\$ 1,149 99	\$1,299 99	\$1,199 ⁹⁹	\$1,199 ⁹⁹	\$1, 299 99	\$ 1,199 99
SIXR Luster	2881359 \$1,199 99	2881362 \$ 1,449 99						2881371 \$ 1,299 99
SIXR	\$ 1,099 99	2881363	2883144	2883152	2883207	2882387	2883224	2881372
Matte Black		\$ 1,349 ⁹⁹	\$ 1,149 99	\$1,299 99	\$ 1,199 99	\$ 1,199 99	\$ 1,299 99	\$ 1,199 99

TIRES >	ATTACK 2.0 28" *MY18 XP 1000 ONLY	*MY18 XP 1000 ONLY
CYCLONE	2883160	2883188
Accent	\$ 1,349 ⁹⁹	\$ 1,349 99
CYCLONE	2883159	2883187
Matte Black	\$ 1,249 ⁹⁹	\$ 1,249 99
FLARE	2883158	2883186
Accent	\$ 1,349 99	\$ 1,349 99
FLARE	2883157	2883185
Matte Black	\$ 1,249 99	\$ 1,249 99
HALO Accent *BEADLOCKS PRE-MOUNTED	2883162 \$ 1,649 ⁹⁹	2883190 \$ 1,649 99
HALO Matte Black *BEADLOCKS PRE-MOUNTED	2883161 \$ 1,549 99	2883189 \$ 1,549 99
HEXLR Matte Black *BEADLOCKS SOLD SEPARATELY	2883154 \$ 1,549 99	2883182 \$ 1,549 99
WYDE	2883156	2883184
Accent	\$ 1,349 99	\$ 1,349 99
WYDE	2883155	2883183

\$1,249 ⁹⁹

\$1,249 ⁹⁹

TRACKS



PROSPECTOR PRO® TRACK SYSTEM

- · Polaris" exclusive optimized hub geometry that minimizes feedback and eases steering effort
- Flexible lug design for the highest level of deep snow performance by lifting up in deep snow as opposed to digging down
- Lightweight design with slight weight reduction over Camoplast* kit provides for better flotation, eases steering effort and provides better vehicle control

PROSPECTOR PRO TRACK MOUNTS

- Install this track system mounting hardware in place of tires and wheels. Tracks sold separately
- » 2879621 \$449 99 XP 900 '13–18, XP 570 '15–16, XP 1000 '17, DIESEL '14–18, CREW XP 900 '14–18 CREW XP 570 '15–16, CREW
- » 2880071 \$449 99 ETX '15-16, 570 '14-18, 500 '17-18, CREW 570 '15-18
- » 2882783 · \$449 99 NEW XP 1000 '18

PROSPECTOR PRO® TRACK

» 2880757 • \$4,599 99

XP 1000 (NON-EPS) '16-17, XP 900 (NON-EPS) '16-18, CREW XP 1000 (NON-EPS) '16-18, CREW XP 900 (NON-EPS) '16-18, XP 900 '13-15, CREW 900 '14-15, XP 570 '15-16, 570 '14-16, 570 (NON-EPS) '17-18, DIESEL (NON-EPS) '14-18, CREW DIESEL (NON-EPS) '16-18

» 2880758 • **\$4,599** 99

XP 1000 (EPS) '16–17, XP 900 (EPS) '16–18, CREW XP 1000 (EPS) '16–18, CREW XP 900 (EPS) '16–18, 570 (EPS) '17–18, DIESEL (EPS) '14-18, CREW DIESEL (EPS) '16-18

» 2883313 • \$4,599 99

XP 1000 '18

If using Glacier® Pro Plow System with tracks Track Plow Extension is required (2889267)

For year around use, Polaris recommends the use of Intake Update Kit (2880673) on any Ranger XP 900 13-18, RANGER XP 1000 17, RANGER XP 900/1000 CREW 14-18 with tracks installed. To keep intake system working optimally, this kit pre-filters our fine snow and dust.

ADVANCED TECH

RIGID® lights are driven by Aluminum PCB Smart Boards® with copper thermal conductive pads, gold-plated electrical contacts, 6063-T5 aircraft aluminum extruded housings treated with Alodine® corrosion preventive and Tiger Drylac® UV protection polyester powdercoating.

EXCLUSIVE OPTICS

RIGID® hand-selects the brightest high-tech LEDs from the best manufacturers. The LEDs shine through patented optics that maximize total light output and efficiency. RIGID® lights feature impact-resistant polycarbonate lenses for a 100% water/dustproof seal.

RIGID' LIMITED

LIFETIME WARRANTY*

If you own a RIGID® light and it breaks, we will replace or repair it for life.*

√ PÜLSE RIGID LIGHTS ARE POLARIS PULSE™ READY



ADAPT LED **LIGHT BARS**

Adjust the lighting pattern for your needs via the in-dash controller. As your speed changes,

you can dial in the light from spot to flood.



MATCH YOUR STYLE

Choose from any color in the spectrum to reflect your style or current mood

CONTROL FROM

controller allows you to control the beam pattern and color.



SR-SERIES PRO LED LIGHT BARS NEW

FALL AVATLARTITTY

NEW

These single-row LED light bars provide a sleek, powerful, low-profile lighting solution that measures less than 2" tall. The SR-Series is designed to project light at extreme distances while consuming very little power. Rugged, durable and ready for anything.



D-SERIES PRO NEW

These lights produce extremely high output while consuming very little power. The compact size and shape allow the D-Series LED light to fit almost anywhere and be used for virtually any lighting application.

PRO ARMOR

RUGGED STYLING DURABLE CONSTRUCTION

Pro Armor[®] lights are designed to be big and beefy with an aggressive style all their own. Housed in IP67 marine-grade rated UV polyester powdercoated with precisioncast end panels and oversized, extruded aluminum heat sinks to keep

EXCLUSIVE OPTICS

Counting up to 66 3-5 watt CREE® LEDs, Pro Armor® builds bright lights designed for any riding experience. All that power is directed through heat-dissipating aluminum printed circuit boards for streamlined heat management.



PRO ARMOR® LIGHTS ARE POLARIS PULSE™ READY



DUAL-ROW LED LIGHT BARS

For the most spread and the farthest illumination downrange, Pro Armor® Dual-Row Light Bars are easy to mount and perform beyond expectations. Choose from several lengths and configurations.



SINGLE-ROW LED LIGHT BARS

Powerful and compact, these low-profile light bars look sleek and let you light up the night. Choose from several lengths and configurations to extend your ride.



CUBE LED LIGHTS

Small and powerful, these cube lights can be mounted in strategic locations for added illumination.

8 BEAM PATTERNS

Select from 15 to 90 degreesthe pattern changes when and how you want





10" ADAPT

2883125

Available Fall 2017

D-SERIES DRIVING

RAW LUMENS: 4752 2883128 · \$349 °

2883126 · \$174 ° Comes in a pair Comes in a pair

FI OOD RAW LUMENS: 3168

D-SERIES

2883127 · \$174 ** Comes in a pair

SR-SERIES 32"

2883124 · \$789 '

10" SPOT 2883121 - \$269

SR-SERIES

SR-SERIES SR-SERIES 10" FL 000 10" COMBO

2883123 · \$269

DUAL-ROW DUAL-ROW 30" COMBO

2883107 · *379 **

20" COMBO

FLOOD

DUAL-ROW

10"

10"

SPOT

DUAL-ROW

SINGLE-ROW 11" FLOOD

2882313 · \$149 "

11" SPOT

SINGLE-ROW

SINGLE-ROW 33" COMBO

40" COMBO

2882763 · \$479 "

SINGLE-ROW DUAL-ROW CUBE FLOOD

2882076 • \$**79** **

DUAL-ROW

CUBE

SPOT

WIRING HARNESSES REQUIRED FOR INSTALLATION OF RIGID® & PRO ARMOR® LIGHTS

LEARN MORE ABOUT POLARIS PULSE ON P. 86

2018 RANGER XP® 1000 WITH POLARIS PULSE®

Battery Connection Cable factory installed on RANGER XP® 1000 '18

D-SERIES

SPOT

RAW LUMENS: 3168

ROOF MOUNTED LIGHTS

1 LIGHT WITH **1** SWITCH

- · Roof (2882911, 2882912, 2882913) See p. 18
- Polaris Pulse™ Roof 6 2882904 \$39 ••
- Polaris Pulse" Wiring Harness 1 LED Light Bar 2883230 979 **

2 LIGHTS WITH 1 SWITCH

- Roof (2882911, 2882912, 2882913) See p. 18
- · Polaris Pulse "Roof 6 · 2882904 · \$39 **
- Polaris Pulse" Wiring Harness 1 LED Light Bar 2883230 \$79 **
- · Y-Harness · 2879860 · \$14 **

FRONT BUMPER MOUNTED LIGHTS

1 LIGHT WITH 1 SWITCH

• Polaris Pulse" Wiring Harness - 1 LED Light Bar • 2883230 • \$79 **

2 LIGHTS WITH 1 SWITCH

- Polaris Pulse" Wiring Harness 1 LED Light Bar 2883230 \$79 **
- Y-Harness 2879860 \$**14** ••

OTHER RANGER®

BATTERY CONNECTION CABLES

- Full-Size 2/3 Seat 2879388 \$34 •• Full-Size Crew 2879685 \$49 ••
- Mid-Size 2 Seat 2879990 \$39 **
- · Mid-Size Crew · 2880929 · \$39 **

1 LIGHT WITH 1 SWITCH

• LED Harness • 2882209 • \$**79** ** **2** LIGHTS WITH **1** SWITCH

- LED Harness 2882209 \$**79** Y-Harness 2879860 **\$14** •

POLARIS ENGINEERED® ADVANTAGES



MADE EASY

POLARIS PULSE" IS A
REVOLUTIONARY way to provide
additional power locations on
your vehicle, and makes adding
electrical accessories a snap.
Installation of any accessories
- such as light bars, dome lights
or audio are easier to install on
the roof or cab by eliminating
the need to run wires through
the hood area or through the
vehicle cage.

PULSE™ ROOF 6

- » 2882904 ***89** ⁹⁹ XP 1000 '18
- To install accessories, simply plug the harness into the Polaris PULSE[®] hub
- No need to remove nuts and stack wire terminals like a three-post terminal setup
- Using the Polaris PULSE plug in place of ring terminals removes the opportunity for arching, unlike a three-post terminal setup
- By plugging in your accessories, a secure connection is guaranteed every time

LOOK FOR THE POLARIS PULSE" LOGO THROUGHOUT THE CATALOG IDENTIFYING POLARIS PULSE" READY ACCESSORIES.







POLARIS® INTERACTIVE DIGITAL DISPLAY 2.0

FEATURES

- Exporting capabilities for created tracks and waypoints from the display to USB drive
- Course-up arrow option with rotating background map now available
- Distance to a selected waypoint shown on the map screen
- Automatic day/night brightness change based on time of day and day of year
- New riding screen with increased visibility of important diagnostics.
- · Gear indicator enlarges on gear change
- High resolution, 4.3" full color LCD display
- Bluetooth connectivity allows you to pair your smartphone and check missed calls, text messages, battery life and signal strength
- GPS connectivity offers exact location information including elevation, latitude/longitude and compass bearings

» 2881554 • \$**799** 99

XP 1000 '17, XP 900 '13-18, XP 570 '16, DIESEL '14-18, 570 FULL-SIZE '15, CREW XP 1000 & 900 '13-18, CREW XP 570 '16, CREW DIESEL '14-18, CREW 570 FULL-SIZE '15 REQUIRES RANGER. install kit (2880567)

POLARIS' INTERACTIVE DIGITAL DISPLAY INSTALL KIT

EXTENSION HARNESS REQUIRED FOR CREW (2413116)

- Includes all-new instrument panel, necessary mounting hardware, wiring harness, etc. to install the Polaris Interactive Digital Display
- » 2880567 · \$149 99

XP 1000 '17, XP 900 '13-18, XP 570 '16, DIESEL '14-18, 570 FULL-SIZE '15, CREW XP 1000 & 900 '13-18, CREW XP 570 '16, CREW DIESEL '14-18, CREW 570 FULL-SIZE '15

AUXILIARY BATTERY KIT

- Recommended to use up to two batteries
- » 2880555 **\$299** 99

EV '15-18, EV LI-ION '18, EV LI ION '16

EV QUICK CHARGING KIT

» 2880556 • **\$599** ⁹⁹

EV '15-18, EV LI-ION '18, EV LI ION '16

SPEEDKEY

» 2879988 • \$299 99

XP 900 '14–18, XP 570 '15–16, XP 1000 '17–18, XP 1000 HL '18, ETX '15–16, CREW XP 900 '14–18, CREW XP 570 '15–16, CREW XP 1000 '17–18, CREW 570–4 '15–18, 570 '15–18, 500 '17–18



DIESEL BLOCK HEATER

- Provides heat to the engine for sure starting in extreme cold
- Includes thermostat for auto shut-off to prevent overheating
- » 2880826 **\$179** 99

DIESEL '14-18, CREW XP 900 '15, CREW DIESEL '16-18



EPS (ELECTRONIC POWER STEERING) KIT

- Enjoy smooth, responsive, automotive-quality power steering
- » 2880083 **\$1,299** 99

XP 900 '13–18, XP 570 '15–16, XP 1000 '17, XP 1000 HL '18, CREW XP 900 '14–18, CREW XP 570 '15–16, CREW XP 1000 '17–18

» 2879970 • **\$1,299** 99

CREW 570-4 '15-18, 570 '15-18, 500 '17-18

SHOP POLARIS.COM FOR ALL POLARIS ENGINEERED ACCESSORIES"



SPECIFIC NEEDS, SPECIFIC OILS

Polaris® invests millions in engine development, and part of that investment is making sure its lubricants-critical to engine performance-are the right formula for your specific engine. The amount of testing data and engineering resources used in developing Polaris® lubricants would overwhelm an aftermarket company. Therefore, the aftermarket must spec an oil to an industry-wide standard that must account for a variety of operating parameters.

PS-4 is designed specifically for Polaris® 4-cycle engines and has high film strength and wear protection under extreme loads and temperatures. Exclusive anti-wear additives protect engine parts with extra rust and corrosion protection.

PS-4 FULL-SYNTHETIC OIL

- PS-4 is optimal for ambient operating -40° F to 100° F
- » 1 OT. 2876244
- » 1 GAL. 2876245 » 16 GAL. • 2876247
- » 55 GAL. 2876246
- » 330 GAL. 2878814

PS-4 OIL CHANGE KIT

- Contains the correct amount of oil for your vehicle and correct oil filter
- » 2202166 SINGLE 570, TWIN 600, TWIN 700, TWIN 800

15W40 SUMMER

DIESEL ENGINE OIL

- » 2879323 RANGER*/RZR*
- » 2880913
- » 2877473 330-500, SPORTSMAN⁶ 550/850/1000
- POLARIS ACE®/ETX 325
- Contains the correct amount of oil for your vehicle and correct oil

OIL CHANGE KIT

PS-4 EXTREME-DUTY

FULL-SYNTHETIC OIL

PS-4 EXTREME-DUTY

• PS-4 Extreme Duty is

optimal for ambient

0° F to 130° F

» 1 OT. • 2878920

» 1 GAL. • 2878919

operating temperatures of

- » 2879NN4 SINGLE 570, TWIN 600, TWIN 700, TWIN 800
- » 2878924 330-500, SPORTSMAN

» 16 GAL. • 2879003

» 55 GAL. • 2879002

» 330 GAL. • 2879001

- » 2879324 RANGER*/RZR* 900/1000
- » 2881697 RZR* TURBC

5W40 ALL-SEASON DIESEL ENGINE OIL

- » 1 QT. 2879832
- » 1 GAL. 2881083


ORV MAINTENANCE KIT

- Includes: 1.5 qts. AGL, 1 qt. Angle Drive Fluid, 1 pint Demand Drive Fluid, 1-3oz. tube of All-Season Grease

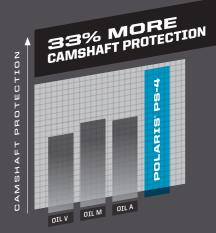
» 1 QT. • 2882515

POLARIS® PS-4

THE COMPETITION



Polaris® PS-4 oils exceed the latest industry protection standard as set by the API, while the etition uses standards from years ago. Ou ietary additives clean and protect critical engine parts under high operating temperatures.



When tested against competitive oils, camshaft bearing races and lobes exhibit less wear when protected by Polaris' PS-4 oil.

PS-4

stronger

viscosity

protection

for gears,

cams and

25% BETTER PROTECTION AT HIGH TEMPS

WHY VISCOSITY MATTERS: Polaris® engines are designed to operate using oils rated at a specific viscosity. Viscosity is the measure of an oil's nce to flow and shear and a way to gauge an oil's "film strength", which is a critical component in preserving engine life when an oil is subject to high heat or heavy loads.

ENGINEERED TO MAXIMIZE THE LIFE OF YOUR RIDE

All Polaris® fluids-from antifreeze to brake fluid-are developed for your vehicle. Trust the only fluids perfectly engineered for your needs.

AGL

A proprietary blend of additives designed to optimize Polaris® ORV transmission life. Extreme pressure additives protect gears, drive chain and bearings from scoring and wear. Unlike typical gear case oils, AGL's unique viscosity range allows instant flow and film protection in extreme cold or high heat environments

- » 1 QT. 2878068
- » 2.5 GAL. 2878070
- » 1 GAL. 2878069 » 55 GAL. • 2879594

will ensure optimal vehicle performance Please refer to your owner's manual for

U-JOINT GREASE

Polaris* U-Joint Grease is a heavy-duty lubricant formulated with molybden disulfide to accept the high shock applications of Polaris" ATV shaft drive universal inints

» 3 OZ. • 2871515 » 14 OZ. • 2871551

ANTI-FREEZE

DOT 4 BRAKE FLUID

Polaris" DOT 4 Brake Fluid is a high-quality

extend the life of brake system components

and provide consistent, positive braking

brake fluid designed for use in Polaris' hydraulic brakes. Superior high-temp characteristics plus anti-corrosive additives

> Polaris® Extended Life Coolant contains organic acid technologies to prevent corrosion on metal components. eliminate scaling and maximize cooling

- » 1 QT. 2880514
- » 1 GAL. 2880513
- » 55 GAL. 2880512

DEMAND DRIVE FLUID

» 12 OZ. • 2872189

Engineered specifically for Polaris® ORV front drive systems. Provides positive 4WD engagement in extreme cold or high heat conditions. Unique friction additives protect internal components under heavy loads and promote positive engagement

- » 1 OT. 2877922
- » 2.5 GAL. 2877923

PREMIUM GAS

SHOCK OIL

» 1 QT. • 2870995

» 2.5 GAL. • 2872279

FOX® REBUILDABLE SHOCKS

LUBE ACCESSORIES



GREASE **GUN KIT** » 2871312

FITS 2871322 ALL-SEASON

OPERATED SIPHON PUMP

- 5-6 quarts/min suctioning powe
- oil, and other



2D BATTERY-

- Liquid transfer pumps
- Use with gas, water,
- » 2830513 · \$16 99



- pour flex spout fits all Polaris" 2.5 gallon hottles
 - » 2871285 \$3 49

FLEX

SPOUT

Convenient easy



PUMP

- » 2870465 ATTACHES TO 1- OR 2.5-GALLON
- BOTTLE FOR EASY,



10WT GAS SHOCK OIL

» 1 QT. • 2874124 WALKER EVANS REBUILDABLE SHOCKS

FLUID

ANGLE DRIVE » 1 QT. • 2876160 » 2.5 GAL. • 2872276 SPORTSMAN®, RANGER®, RZR° ANGLE DRIVE GEAR CASE SYSTEMS

CHAIN LUBRICANT » 16 OZ. AEROSOL

2872348

ALL-SEASON GREASE TUBE

- » 3 OZ. 2871322
- » 14 OZ. 2871423

CARBON CLEAN

Clean prevents ethanol corrosion. stabilizes fuel, cleans fuel combustion and improves fuel economy

- 1 Advanced Fuel Treatment prevents ethanol corrosion and stabilizes fuel for up to 2 years. Dualantioxidant formula protects against gum and varnish for easy
- » 12 OZ. 2881416



SCENTED **ADVANCED FUEL TREATMENT**

- · 1 oz. pouch treats 5 gallons of fuel
- Scented formulas provide pleasant fragrance through the exhaust system
- Alcohol free: safe for all powerports applicat
- » MINT 2881418 » STRAWBERRY • 2881419
- » UNSCENTED 2881420
- » 25 1 OZ. POUCHES OF EACH
- FORMULA 2881421

89

Polaris" Carbon

injectors, piston ring lands, intake chambers, Helps maintain peak HF

» 12 OZ. • 2881413

ADVANCED

» 2.5 GAL • 2881417

THE KEY TO KEEPING YOUR POLARIS® OFF-ROAD VEHICLE PERFORMING

as well as the day you brought it home is proper maintenance. Items like belts, filters and batteries represent only a few of these critical items engineered specifically by Polaris[®].

CHECK OUT OUR **PARTS FINDER ON POLARIS.COM** FOR EASY PARTS LOOK-UP, PARTS IDENTIFICATION, VIEWS OF ASSEMBLIES AND MORE!

POLARIS ENGINEERED™ **DRIVE BELTS**

Polaris Engineered[™] belts deliver unmatched performance for your off-road vehicle. Our belts are developed and tested on all our engines for all environments and conditions. This ensures it doesn't merely fit your vehicle—it outperforms your expectations.

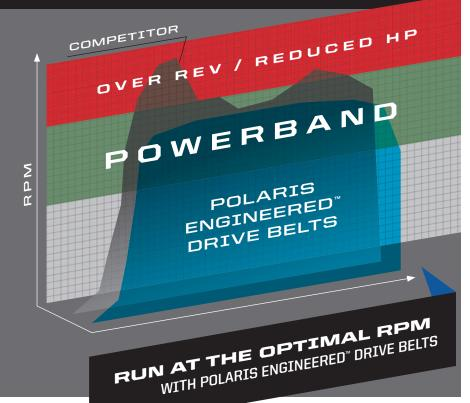


TESTED, PERFECTED

We test each belt on the intended vehicle
- we don't try to make an existing belt
"just work." The tolerances are tighter
than aftermarket alternatives, meaning
less heat for your engine, and you won't
have to recalibrate your clutch in order
to run at the engine's optimal RPM.
Aftermarket belts fluctuate in and out
of the optimal power band, which means
more wear on your clutch and more
maintenance needed to maintain power.

OUR INVESTMENT

We average **20,000 miles** of field testing and **thousands of dyno hours** on each engine to ensure the Polaris[®] drive belt on your machine gives you peak performance with each and every ride.



MAINTENANCE SCHEDULE

25 HRS/500 MI

BREAK-IN MAINTENANCE

ENGINE OIL: CHANGE

GENERAL LUBRICATION: ALL FITTINGS, PIVOTS, CABLES, ETC.

AIR FILTER:
INSPECT & CLEAN
REPLACE AS NEEDED

00 HRS/1000 MI ·

12 MONTHS

ENGINE OIL: CHANGE

DRIVE BELT:
INSPECT & ADJUST
REPLACE AS NEEDED

TRANSMISSION FLUID: CHANGE 18
MONTHS

150 HRS/1500 MI

ENGINE OIL: CHANGE

REPLACE AS NEEDED

BATTERY:
TEST, CLEAN &
CHECK FLUID LEVEL

DRIVE BELT: INSPECT & ADJUST

TIRES:
INSPECT CONDITION
& PRESSURE

200 HRS/2000 MI -

SERVICE ITEMS AND VEHICLE SPECIFIC TIMING

CHECK VOUR OWNER'S MANUAL FOR ADDITIONAL RECOMMENDED



ENGINE OIL: CHANGE

BRAKE PADS & FLUID: INSPECT & CLEAN REPLACE AS NEFDED

> SPARK PLUGS: INSPECT

> > REPLACE AS NEEDED

30 MONTHS

350 HRS/3500 MI

ENGINE OIL: CHANGE

BATTERY:
TEST, CLEAN &
CHECK FLUID LEVEL
REPLACE AS NEEDED

DRIVE BELT:
INSPECT & ADJUST
REPLACE AS NEEDED

GENERAL LUBRICATION: ALL FITTINGS, PIVOTS, CABLES. ETC. **36**

500 HRS/5000 MI


ENGINE OIL: CHANGE

AIR FILTER: INSPECT, CLEAN

REPLACE AS NEEDED

COOLANT: CHECK LEVEL REPLACE EVERY 2 YEARS

GEARCASES: CHECK OIL LEVEL



POWERFUL, PORTABLE, DURABLE. These digital inverter generators are built to match your outdoor lifestyle, and are tested to the same rigorous standards as every Polaris® product. The 1000-watt generator is best for running a single device with low wattage requirements. The 2000-watt generator runs multiple devices with added surge protection and start-up wattage. The 3000watt generator handles high-output needs and runs multiple devices. It also includes electric start for ease of use when needed.

WHICH GENERATOR FITS YOUR NEEDS?

START by adding up the running watts of everything you might power at the same time. (Use the chart on below)



NEXT, pick the device with the highest running watts, and add its starting watts to the previous total.



NOW you have the total amount of watts you need from your generator. Select a generator with a slightly higher wattage.

Startup Running Wattage Wattage 55" LCD TV 150 0 CROCK POT 500 RADIO 50-200 LAPTOP 200-250 625W MICROWAVE 625 FRIDGE OR FREEZER 700 700 COFFEE MAKER 1300 800 SUMP PUMP: 1/3 HP 1300 800 BLENDER 1000 1000 ELECTRICAL GRIDDLE 1500 71/4" CIRCULAR SAW 1700 1400 1500 1500



POLARIS POWER[®] **INVERTER GENERATORS**

» 1000 WATT • P13GDGANA • \$549 99



POLARIS POWER® CABLE KIT

- Use a parallel cable kit to easily connect two Polaris Power generators together to two Polaris Power® generators together to increase the total power available to a load
- » 3410281 · \$149 99



POLARIS POWER® TIE-DOWN LEADS

- Secure your Polaris Power Generator by inserting the Lock & Ride Tie Down Leads into the handle and running a strap across to tie down the generator
- · Secures Lock & Ride" accepting gear
- Safely provides a point for 1" wide tie
- » 2880959 **\$12** 99



POLARIS POWER® COLD **WEATHER KIT**

- Ensure smooth running of your Polaris
 Generator in sub-zero temperatures
- Prevents ice blockage in the crankcase breather tube, which may lead to operational issues including oil leakage
- Installation required, no need to disconnect for warm weather operation
- Exclusively designed for use with Polaris* P1000i & P2000i inverter

» 2881433 • \$99 99



POLARIS POWER® GENERATOR OIL

- sion inhibitors protect st rust and oxidation during long-term storage
- » 1 OUART 2879383

POLARIS POWER® GENERATOR STORAGE COVERS

- Keep your generator looking like new with a strong, durable cover that is resistant to mold, mildew, tears and abrasions
- 1000 WATT COVER • 2686441
- 2000 WATT COVER • 2686442



COVER • 2686443

BatteryMINDer®

Make sure your vehicle's battery is properly maintained and ready when you need it the most with a BatteryMINDer®. A tired battery is waiting for the perfect time to ruin your day, so make sure it gets charged and cycled properly. Easily one of the most essential pieces of equipment every garage needs.

BATTERYMINDER® 1510 1.5-AMP

- · Recovers weak batteries
- · Ambient temperature sensor with wide operating range ensures the battery will never be overcharged or undercharged regardless of temperature extremes
- charged or maintained over their lifetime · Automatic full-time high frequency (not high voltage) pulse type desulfation

Extends battery life up to four

batteries not being properly

- · Reverse polarity, short circuit and over-temperature
- protection

 Ambient temperature sensor with wide operating range

ensures the battery will never

be overcharged or undercharged regardless of

Maximizes battery life and

capacity, reconditions weak

temperature extremes

batteries

» 2830404 • **64** 99

BATTERYMINDER® 2012 AGM 2-AMP

- Designed for High-Performance Speci AGM Sealed Batteries
- Guaranteed to never overcharge, regardless of how long connected
- Temperature compensation ensures proper charge in hot or cold environments

 - » 2830438 · \$99 99

POLARIS® FLEX JUMPSTARTER

12,000 mAh capacity. Two 5V/2.1A USB outputs, 200-lumen flashlight and a digital battery life monitor. Includes storage case, smart jumper cables, car charger, wall charger and user guide. 1-year limited warranty.

» 2830495 · \$119 99



Never let a dead vehicle battery slow you down again. The Polaris® Flex Jumpstarter is a compact solution that provides the power to get your ride started. Flex is small enough to be stored in your glovebox, and holds its charge so you can count on it when it's needed. In addition to being able to jumpstart ATVs, ORVs, snowmobiles, motorcycles, cars & trucks, Flex can also charge any USB capable device through its dual USB outlets. Flex has the ability to jumpstart up to a 6.4L engine.

BATTERYMINDER® 1.5 AMP CONVERTIBLE

- BatteryMINDer * 1.5 amp On-board or Benchtop
- Complete with two mounting brackets for multiple vehicles/locations, fully-insulated battery clips and ring terminal-assembly for permanent direct-to-battery attachment.
- · Charges, maintains, recovers 12-volt batteries
- · Maintains up to four batteries at a time
- » 2830511 · \$74 99

- · Attaches to battery while in vehicle or for
- Guaranteed to never under- or overcharge
- Recovers and reconditions deeply discharged batteries automatically, using high-frequency pulse type desulfation circuitry
- · Can extend battery life up to four times

BATTERYMINDER® EZ CONNECT

- Allows for quick and easy connecting and disconnecting of your BatterMINDer, includes a set of ring terminals
- » 2830411 \$34 99

BATTERYMINDER® 12' CABLE

- Made with heavy-duty 16 gauge black zip cord featuring automotive SAE bullet connectors
- » 2830410 \$12 99

BATTERYMINDER® SPLITTER

- A simple, safe and affordable way to connect two batteries simultaneously for easy battery maintenance, cap includes a set of ring terminals
- » 2830409 **\$24** 99

BATTERYMINDER® RING TERMINAL

- Features 24" long 18-gauge wire
- Plug has standard 5/16" negative and 3/8"
- · Replaceable 15-amp in-line fuse for circuit protection

93

- Uses SAE quick connector and cap
- » 2830437 \$9 99

TOOL STORAGE SOLUTIONS

Give your tools a dedicated spot with a properly sized rolling base. Extra-deep drawers are great for storing power tools and bulky items.



CHOOSE YOUR TOP

PENDAME

CHOOSE YOUR BASE I



POLARIS® 30" 5-DRAWER ROLLER **CABINET**

- 30¾" W × 41" H × 20½" D
- » TEXTURED FINISH 2830406* ***849** 98

• 41" W × 41½" H × 18" D » TEXTURED FINISH 2830408* • \$1.099 99

» HIGH-GLOSS FINISH



BOTHBIE POLARIS® 41" 11-DRAWER **ROLLER CABINET**

- PORTABLE WORKSTATION • 41" W × 21½" H × 17½" D

POLARIS® 41"

POLARIS® 30"

WORKSTATION

1 30%" W × 20½" H × 17½" D

PORTABLE

» TEXTURED FINISH

» TEXTURED FINISH



POLARIS® 41" STANDARD TOP CHEST

- 40½" W × 20½" H × 19¾" D
- » HIGH-GLOSS FINISH

POLARIS

POLARIS® 72" 19-DRAWER **ROLLER CABINET**

- 72" W × 47" H × 25" D
- » HIGH-GLOSS FINISH 2830492*•**\$2,499** ***

POLARIS® 72" STAINLESS STEEL TOP

- 72" W × 1" H × 25" D
- » 2830496 \$**429** 99

* Tools not included

DON'T FORGET THE FINISHING TOUCHES



UPGRADE



POLARIS POWER® TOOL CADDY

- Hangs from fence rail of roller tool cabinets
- » SILVER 2830430 \$69 99



POLARIS® HAND TOOL CADDY

» SILVER • 2830431 • \$39 99



BADGES

- » RANGER* 2830413
- » RZR[®] NOT SHOWN

FINISH YOUR GARAGE



POLARIS® MAGNETIC **PARTS TRAY**

» SILVER • 2830432 • \$11 99



POLARIS" 12" HI-TORQUE RATCHETING DRIVER

» BLACK / BLUE • 2830434 • \$18 99



POLARIS LED POCKET FLASHLIGHT

» BLACK • 2830436 • \$24 95





POLARIS® **HEAVY-DUTY** SCRUBBER WIPES

» 90 COUNT • 2830441 •



POLARIS® SHOP TOWELS

- » 200 COUNT SHOP TOWEL ROLL WITH DISPENSER 2830402 • \$22 99 SHOWN
- » 200 COUNT REFILL 2830403 \$15 99
- » 64 COUNT SHOP TOWEL



ROLL IT WHERE YOU NEED IT

Inspired by the carts that top racing teams use, this cart offers the best in storage and portability. Whether in the shop or out in the field, your tools go where you need them the most.

TOOL CART

- Rolling design allows for maximum portability
- · Large tires for performance in all types of terrain
- Take your tools where you need them easily and securely
- » 31" WIDE X 19.125" DEEP X 39.5" HIGH 2830512 ***799** **

Three extra-long drawers provide

storage for tools of all shapes and sizes

LIFTS

8 TRAILERING 8

VEHICLE

CARE

ALL-PURPOSE

HD CLEANER & DEGREASER

» 5 GAL. • 2830420

TRI-FOLD RAMPS ARCHED RAMPS

- · Ramp folds up for transport · Ramp folds up for transport · Capacity up to 1,500 lb. (680.7 kg)
 - · Capacity up to 1,500 lb. (680.7 kg)
 - · Safety straps included

FOLDING ALUMINUM

- » 72" × 51" 2875385 \$229 99 » 88" × 12" · 2875387 · \$279 99

TIE-DOWN

LIGHTWEIGHT

· Safety straps included

» 82" × 51" • 2875860 • \$269 99





» 2859047-01 · RED · \$19 99

» 2859047-02 · BLACK · \$19 99

TRAILERING COVERS BY POLARIS®

570 '15-18, ETX '15-18, EV '15-18, EV LI-ION '18

TRAILER BALL

» 17/8" • 2877602 • \$11 99

» 2" • 2877603 • \$11 99

34" SHANK

CREW 570 '15-18, CREW XP 1000 & 900 '14-18, CREW DIESEL '15-18

XP 1000 & 900 '13-18, 4X4, XP, HD '09-13, 4X4, XP, 2X4 '05-08, XP 570 '15-18, DIESEL '15-18

PRE-TREAT

MUD SHIELD PRE-TREATMENT

- » 16 OZ. AEROSOL 2830208 \$8 99

NEVER RUST SPRAY

KEEP IT CLEAN

- Inhibits the adhesion of dirt, mud and snow, making cleaning your vehicle faster and easier.

Synthetic formula highly resistant to water protects against rust and corrosion while lubricating metal surfaces.

- - » 16 OZ. AEROSOL 2830209 \$9 99

CLEAN I

XP WASH®

- Foaming, highly concentrated wash easily removes the most stubborn and intense dirt
- » 32 OZ. 2830203 \$9 99

XP SPRAY WASH®

- Effortless biodegradable, high-performance wash ideal for removing dirt, oils and carbon—simply spray on, spray off and go.
- » 32 0Z. 2830202 \$14 99

ALL-PURPOSE **CLEANER**

non-streak, foam formula cuts through grease, dirt and film -leaving an invisible, dirtlong-lasting results.

» 16 0Z. • 2830205 • **\$8** 99

ALUMINUM ARCHED

LOADING RAMPS

2875384 · \$209 99

» 2,000 LB. CAPACITY • 76" × 12"

» 3,000 LB. CAPACITY • 88" × 12"

GLASS CLEANER

- Heavy-duty foam non-streak formula cuts through grease, dirt. dried bugs and film, leaving a crystal-clear dirt-resistant barrier for long-lasting
- » 16 OZ. 2830443 \$3 99

SHINE

POLARIS® POLISH

- Easy protection and shine-spray on, wipe off and go. For ideal use on painted and plastic surfaces. Contains carnauba wax.
- » 16 0Z. 2830207 \$6 99

TRAILERING

RampPro BY

· Integrated grip glides for

» 2" RECEIVER • 2875320

· Designed for ATVs and UTVs up to

CALIBER**

ultimate traction

transportation

· Sides fold for compact

INSTANT SHINE & DETAILER

- Spray and wipe formula-cleans, polishes and protects plastic and painted surfaces.
- » 16 OZ. 2830204 \$7 99



PREMIUM TIRE SEALANT

bead leaks and punctures up to 1/4" on standard tires and

POLARIS® VEHICLE LIFT

to the underside of

pneumatic operation

2830424 · \$699 99

your vehicle

Manual and

available

» 1205 LBS

· Raises vehicle up to

32" to make repairs

Dual-locking safety

& maintenance

faster and easier

latch for added

safety

» 2300 LBS

\$1199 99

2830425

- the life of the tire

- » 32 OZ. 2830484 **\$19** 99
- » 5 GALLON 2830486

- · Will not rust, corrode or
- Remains fluid and effective in

VEHICLE LIFT

2830428 • \$229 99

2830427 . \$169 99

» ATV/POLARIS ACE®

SNOWMOBILE 2830426 • \$169 99

» RZR° | RANGER°

ATTACHMENTS

- Easily installed through existing tire valve stem with valve core removed
- » 5 GALLON PUMP 2830487
- » 55 GALLON 2830489
- » 275 GALLON 2830488
 - » 52" × 90" 2883005 \$399 9

HOW IT WORKS

Tire sealant remains liquified inside your tire until a leak develops in the tire or wheel.

Once a leak occurs, the tire sealant rushes out of the tire and quickly creates a permanent, solid plug.





ELEVATE

- Helps maintain air pressure fo
- Helps seal the tire bead

YOUR WORK

- 100% water soluble for
- » 1 GALLON 2830485 ***69** 99

RECEIVER HITCH

» FRONT HITCH RECEIVER • 2878846

The permanent solid plug pressure of the tire continue vour ride





- · Helps you perform any repair with ease
- · Stay dry and warm away from cold, wet · Easily stores away when not in use
- » BLACK 2830429 \$149 99



TENACITY HELMET

- · Injection-molded plastic
- 1450 grams
- 14 intake and 8 exhaust vents for airflow
- DOT and ECE Certified
- » 2868624 PINK XS-2XL • \$109 99

COOLING SHIRTS

- 100% poly, chemical-free patented fabric from CoolCore*
- Moisture wicking to keep
- Moisture transportation to keep you cool
- UPF 45+
- MEN'S 2868753 GRAY/ORANGE • S-3XL
- » WOMEN'S 2868755 GRAY/PINK S-3XL



509° ALTITUDE HELMET

- Thermo poly alloy shell
- 1260 grams
- 8 intake/exhaust vents for airflow
- DOT and ECE2205 Certified
- » 2868539 · LIME S-4XL • \$229 99

ORV RIDING JERSEY

- 100% poly
- Side mesh panels for venting
- » 2868711 BLUE/LIME S-3XL **\$29** 99

ORV RIDING GLOVES

- Lycra panels provide flexibility in grip
- Soft flex graphics on knuckles for protection
- Lightly padded palm for comfort
- Machine washable
- » 2868712 BLUE/LIME S-3XL • \$24 99





CAMO TRUCKER CAP

» 2868750 · CAMO · ONE SIZE · \$24 99

HUNTER HOODIE

- » MEN'S 2868716 OLIVE HEATHER S-3XL **49** 99
- » WOMEN'S 2868721 (NOTSHOWN) OLIVE HEATHER S-3XL \$49 99

CAMO HOODIE

- » WOMEN'S 2867898 CAMO S-3XL • \$**54** 99
- » MEN'S 2867879 <u>NOTSHOWN</u> CAMO S-3XL **\$54** 99



'MERICA RETRO CAP

» 2867757 • BLUE/RED • ONE SIZE • \$24 99

MEN'S RETRO TEE

» 2868571 • GRAY • S-3XL • *39 99

WOMEN'S RETRO CAP

» 2868617 • GRAY • ONE SIZE • ***24** 99

WOMEN'S 3/4 BASEBALL TEE

» 2868584 • GRAY/PINK • S-3XL • \$34 99







MEN'S ROSEAU HOODIE

» 2868576 • OLIVE S-3XL • \$54 99

WOMEN'S RETRO HOODIE

» 2868592 • BERRY S-3XL • \$49 99



PINT GLASS

» 2866265 • \$14 99

SET OF 2

RETRO CLOCK

» 2868662 • \$29 99

HEX CAP

» 2867766 • BLACK • ONE SIZE • \$24 99

PULARIS ESTABLISHED 1854

MEN'S EST TEE

» 2868570 • BLACK • S-3XL • \$19 99

MEN'S HEX TEE

» 2868568 • NAVY • S-3XL • \$19 99

WOMEN'S SCRIPT CREW SWEATSHIRT



WOMEN'S FULL ZIP RETRO HOODIE

» 2868595 • CHARCOAL HEATHER S-3XL • \$54 99





WOMEN'S ROSEAU TEE

» 2868586 • BLACK • S-3XL • ***19** 99

MEN'S MFG CO TEE

» 2868776 • BLACK • S-3XL • \$19 99



» 2868577 • GRAY • S-3XL • \$54 99

ORANGE/CAMO ONE SIZE • \$19 99

MEN'S **CAMO TEE**

» 2868757 • CAMO S-3XL • ***29** ⁹⁹

MEN'S TEXTILE RIDING JACKET

» 2867875 • COFFEE S-3XL • \$149 99





CAMO COFFEE

CAMO

WATER

BOTTLE

» 2867962 · \$19 99

CAMO CAN

KOOZIE

» 2867963 • **\$5** 99

TRAVEL MUG

» 2867961 • \$24 99

CAMO STEERING WHEEL COVER

» 2868663 · \$14 99

CAMO **BOTTLE** KOOZIE

» 2867964 • \$**9** 99

CAMO BOTTLE **OPENER**

» 2867965 • **\$9** 99

